



Report No: L121706459 Issue Date: 1/15/2018

Report Prepared For: Number Eight Lighting Company

526 Portal Street, Cotati, CA 94931

Model Number: 804/K2-HI-25/DIM1-8-1400 with FR-LG-P-1-WH/NL trim

Test: Photometric/Electrical Test

**Standards Used:** Appropriate part or all test guidelines were used for test performed: *IESNA LM79: 2008* Approved Methods for Electrical and Photometric Measurements of Solid-State Lighting Products *ANSI NEMA ANSLG C78.377: 2008* Specification of the Chromaticity of Solid State Lighting Products *ANSI C82.77:2002:* Harmonic Emission Limits-Related Quality Requirements for Lighting Equipment

Description of Sample: Client submitted the sample. Received in working and undamaged condition. No

modifications were necessary.

**Testing Condition:** Fixture is tested with no special conditions.

Sample Arrival Date: 1/2/18

**Date of Tests:** 1/9/18 - 1/15/18


**Seasoning of Sample:** No seasoning was performed in accordance with IESNA LM-79.

#### **Equipment List**

Equipment Used	Model No	Stock No	Calibration Due Date
Chroma Programmable AC Source	61604	PS-AC02	
Yokogawa Digital Power Meter	WT210	MT-EL06-S4	1/9/19
BK PRECISION	1747	PS-DC04	1/10/19
Fluke Digital Thermometer	52K/J	MT-TP05	1/10/19
LLI Type C Goniophotometer System	RMG-C-MKII	CD-LL04-GC	
LLI 2M Sphere	2MR97	CD-SN03-S2	
LLI Spectroradiometer	SPR-3000	MT-SC01-S2	Before Use

<sup>\*</sup>All Results in accordance to IESNA LM-79-2008: Approved Method for the Electrical and Photometric Testing of Solid-State Lighting.

Test Summary	
Manufacturer:	Number Eight Lighting Company
Model Number:	804/K2-HI-25/DIM1-8-1400 with FR-LG-P-1-WH/NL trim
<b>Driver Model Number:</b>	IntuitiveSystems ISD-701-1400-20-D
Total Lumens:	1001.63
Input Voltage (VAC/60Hz):	120.00
Input Current (Amp):	0.17
Input Power (W):	20.32
Input Power Factor:	0.99
Current ATHD @ 120V(%):	7%
Current ATHD @ 277V(%):	N/A
Efficacy:	49
Ambient Temperature (°C):	25.0
Stabilization Time (Hours):	0:40
Total Operating Time (Hours):	1:15






FIG. 1 LUMINAIRE

<sup>\*</sup>All Results in accordance to IESNA LM-79-2008: Approved Method for the Electrical and Photometric Testing of Solid-State Lighting.





#### **Test Methods**

# **Photometric Measurements - Goniophotometer**

A Custom Light Laboratory Type C Rotating Mirror Goniophotometer was used to measure candelas(intensity) at each angle of distribution as defined by IESNA for the appropriate fixture type.

Ambient temperature is set to 25°C and is measured from the center of the fixture, within 1ft from the outside of the fixture. Temperature is maintained at 25°C throughout the testing process and the sample is stabilized for at least 30mins and longer as necessary for the sample to achieve stabilization.

Electrical measurements are measured using the listed equipment.

#### **Spectral Measurements - Integrating Sphere**

A Sensing Spectroradiometer SPR-3000, in conjunction with Light Laboratory 2 meter integrating sphere was used to measure chromaticity coordinates, correlated color temperature(CCT) and the color rendering index(CRI) for each sample.

Ambient temperature is set to 25°C and is measured from the center of the fixture, within 1ft from the outside of the fixture. Temperature is maintained at 25°C throughout the testing process and the sample is stabilized for at least 30mins and longer as necessary for the sample to achieve stabilization.

Electrical measurements are measured using the listed equipment.

Disclaimers:	
This report must not be use any agency of Federal Gov	ed by the customer to claim product certification, approval or endorsement by NVLAP, NIST or ernment.
Report Prepared by :	Joseph Shin
Test Report Released by:	Test Report Reviewed by:

Jeff Ahn

**Engineering Manager** 

Uma .

Steve Kang Quality Assurance

Steveling

\*Attached are photometric data reports. Total number of pages: 9

<sup>\*</sup>All Results in accordance to IESNA LM-79-2008: Approved Method for the Electrical and Photometric Testing of Solid-State Lighting.



8165 E. Kaiser Blvd. Anaheim, CA 92808 www.lightlaboratory.com

# **Photometric Test Report**

**IES INDOOR REPORT** 

PHOTOMETRIC FILENAME: L121706459.IES

# **DESCRIPTION INFORMATION (From Photometric File)**

IESNA:LM-63-2002

[TEST] L121706459

[TESTLAB] LIGHT LABORATORY, INC. (www.lightlaboratory.com)

[ISSUEDATE] 1/15/2018

[MANUFAC] Number Eight Lighting Company

[LUMCAT] 804/K2-HI-25/DIM1-8-1400 with FR-LG-P-1-WH/NL trim

[LUMINAIRE] LED Recessed Downlight, 25° Beam Spread, 0° Aiming Angle,

[MORE] 2.75" Dia. Aperture Trim

[BALLASTCAT] IntuitiveSystems ISD-701-1400-20-D

[OTHER] INDICATING THE CANDELA VALUES ARE ABSOLUTE AND

[MORE] SHOULD NOT BE FACTORED FOR DIFFERENT LAMP RATINGS.

[INPUT] 120VAC, 20.32W

[TEST PROCEDURE] IESNA:LM-79-08

#### **CHARACTERISTICS**

Lumens Per Lamp	N.A. (absolute)
Total Lamp Lumens	N.A. (absolute)
Luminaire Lumens	1002
Total Luminaire Efficiency	N.A.
Luminaire Efficacy Rating (LER)	49
Total Luminaire Watts	20.32
Ballast Factor	1.00
CIE Type	Direct
Spacing Criterion (0-180)	0.46
Spacing Criterion (90-270)	0.46
Spacing Criterion (Diagonal)	0.48
Basic Luminous Shape	Circular
Luminous Length (0-180)	0.23 ft (Diamete
	0.00 (1.75)

Luminous Width (90-270) 0.23 ft (Diameter)

Luminous Height 0.00 ft

# LUMINANCE DATA (cd/sq.m)

Angle In Degrees	Average 0-Deg	Average 45-Deg	Average 90-Deg
45	17204	17204	17204
55	5415	5415	5415
65	1225	1225	1225
75	0	0	0
85	0	0	0

PHOTOMETRIC FILENAME: L121706459.IES

# **CANDELA TABULATION**

	<u>0</u>
0.0	3461
1.0	3495
2.0	3453
3.0 4.0	3383 3288
4.0 5.0	3169
6.0	3029
7.0	2873
8.0	2707
9.0	2533
10.0	2354
12.0	1995
14.0	1650
16.0	1333
18.0	1043
20.0	796
22.5	554
25.0	386
27.5	275
30.0	199
35.0	114
40.0	71
45.0	47
50.0	28
55.0 60.0	12
60.0 65.0	3 2
70.0	1
75.0	0
80.0	0
85.0	0
90.0	0
-0.0	•

PHOTOMETRIC FILENAME: L121706459.IES

# **ZONAL LUMEN SUMMARY**

Zone	Lumens	%Lamp	%Fixt
0-20	682.99	N.A.	68.20
0-30	873.27	N.A.	87.20
0-40	950.23	N.A.	94.90
0-60	999.39	N.A.	99.80
0-80	1001.63	N.A.	100.00
0-90	1001.63	N.A.	100.00
10-90	726.04	N.A.	72.50
20-40	267.24	N.A.	26.70
20-50	304.24	N.A.	30.40
40-70	51.14	N.A.	5.10
60-80	2.24	N.A.	0.20
70-80	0.26	N.A.	0.00
80-90	0.00	N.A.	0.00
90-110	0.00	N.A.	0.00
90-120	0.00	N.A.	0.00
90-130	0.00	N.A.	0.00
90-150	0.00	N.A.	0.00
90-180	0.00	N.A.	0.00
110-180	0.00	N.A.	0.00
0-180	1001.63	N.A.	100.00

Total Luminaire Efficiency = N.A.%

# **ZONAL LUMEN SUMMARY**

Zone	Lumens
0-10	275.59
10-20	407.40
20-30	190.28
30-40	76.96
40-50	37.00
50-60	12.16
60-70	1.98
70-80	0.26
80-90	0.00
90-100	0.00
100-110	0.00
110-120	0.00
120-130	0.00
130-140	0.00
140-150	0.00
150-160	0.00
160-170	0.00
170-180	0.00

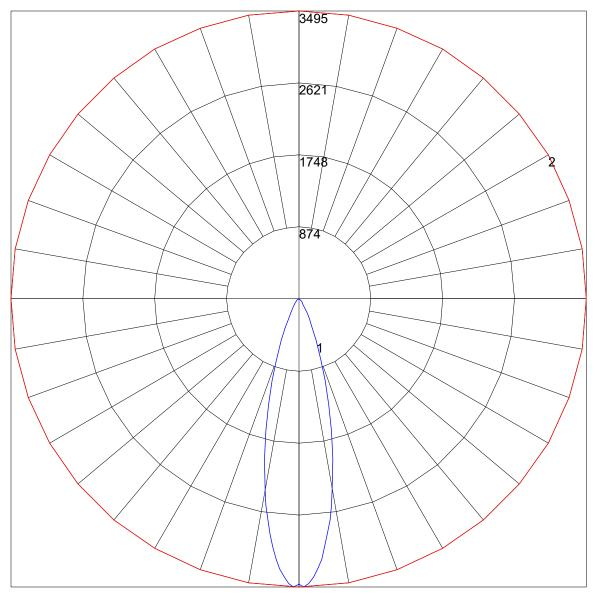
PHOTOMETRIC FILENAME: L121706459.IES

# **COEFFICIENTS OF UTILIZATION - ZONAL CAVITY METHOD**

Effective Floor Cavity Reflectance 0.20

RC	80	70	50	30	10	0
RW	70 50 30 10	70 50 30 10	50 30 10	50 30 10	50 30 10	0
0	119 119 119 119	116 116 116 116	111 111 111	106 106 106	102 102 102	100
1	114 112 110 108	112 110 108 106	106 105 103	102 101 100	99 98 97	96
2	110 106 103 100	108 104 101 99	10199 97	98 96 95	96 94 93	91
3	10610197 93	10499 96 93	97 94 91	95 92 90	92 90 89	87
4	10296 91 88	10095 91 88	93 89 87	91 88 86	89 87 85	83
5	98 92 87 84	97 91 86 83	89 85 82	88 84 82	86 83 81	80
6	95 88 83 80	94 87 83 79	86 82 79	84 81 78	83 80 78	77
7	92 84 80 76	90 84 79 76	83 79 76	81 78 75	80 77 75	74
8	89 81 76 73	88 81 76 73	80 76 73	79 75 72	78 75 72	71
9	86 78 73 70	85 78 73 70	77 73 70	76 72 70	75 72 70	69
10	83 75 71 68	82 75 71 68	74 70 68	74 70 67	73 70 67	66

# **POLAR GRAPH**



Maximum Candela = 3495 Located At Horizontal Angle = 0, Vertical Angle = 1 # 1 - Vertical Plane Through Horizontal Angles (0 - 180) (Through Max. Cd.) # 2 - Horizontal Cone Through Vertical Angle (1) (Through Max. Cd.)

PHOTOMETRIC FILENAME : L121706459.IES

# ILLUMINANCE CONE DIAGRAM: BEAM (50%) MOUNT HEIGHT(Ft): 12

Illuminance at a Distance Center Beam fc Beam Width				
2.0 <del>R</del>	865 fc		1.0 ft	1.0 ft
4.0ft	216 fc	4	1.9 ft	1.9 ft
6.0A	96.1 fc	A	2.9 ft	2.9 ft
8.0 <del>R</del>	54.1 fc		3.8 ft	3.8 ft
10.0R	34.6 fc		4.8 ft	4.8 ft
12.0 <del>R</del>	24.0 fc		5.7 ft	5.7 ft
■ Vert. Spread: 26.9° ■ Horiz. Spread: 26.9°				