



Report No: L121706510 Issue Date: 1/17/2018

Report Prepared For: Number Eight Lighting Company

526 Portal Street, Cotati, CA 94931

Model Number: 804/K2-WD-15/DIM1-8-1000-WD with FR-LG-P-1-WH/NL trim

Test: Photometric/Electrical Test

**Standards Used:** Appropriate part or all test guidelines were used for test performed: *IESNA LM79: 2008* Approved Methods for Electrical and Photometric Measurements of Solid-State Lighting Products *ANSI NEMA ANSLG C78.377: 2008* Specification of the Chromaticity of Solid State Lighting Products *ANSI C82.77:2002:* Harmonic Emission Limits-Related Quality Requirements for Lighting Equipment

**Description of Sample:** Client submitted the sample. Received in working and undamaged condition. No

modifications were necessary.

**Testing Condition:** Fixture is tested with no special conditions.

Sample Arrival Date: 1/2/18

**Date of Tests:** 1/12/18 - 1/17/18


**Seasoning of Sample:** No seasoning was performed in accordance with IESNA LM-79.

#### **Equipment List**

Equipment Used	Model No	Stock No	Calibration Due Date
Chroma Programmable AC Source	61604	PS-AC02	
Yokogawa Digital Power Meter	WT210	MT-EL06-S4	1/9/19
BK PRECISION	1747	PS-DC04	1/10/19
Fluke Digital Thermometer	52K/J	MT-TP05	1/10/19
LLI Type C Goniophotometer System	RMG-C-MKII	CD-LL04-GC	
LLI 2M Sphere	2MR97	CD-SN03-S2	
LLI Spectroradiometer	SPR-3000	MT-SC01-S2	Before Use

<sup>\*</sup>All Results in accordance to IESNA LM-79-2008: Approved Method for the Electrical and Photometric Testing of Solid-State Lighting.

<b>Test Summary</b>	
Manufacturer:	Number Eight Lighting Company
Model Number:	804/K2-WD-15/DIM1-8-1000-WD with FR-LG-P-1-WH/NL trim
<b>Driver Model Number:</b>	IntuitiveSystems ISD-701-350-15-D
Total Lumens:	899.09
Input Voltage (VAC/60Hz):	120.00
Input Current (Amp):	0.12
Input Power (W):	14.48
Input Power Factor:	0.98
Current ATHD @ 120V(%):	5%
Current ATHD @ 277V(%):	N/A
Efficacy:	62
Ambient Temperature (°C):	25.0
Stabilization Time (Hours):	0:40
<b>Total Operating Time (Hours):</b>	1:10






FIG. 1 LUMINAIRE

<sup>\*</sup>All Results in accordance to IESNA LM-79-2008: Approved Method for the Electrical and Photometric Testing of Solid-State Lighting.





#### **Test Methods**

# **Photometric Measurements - Goniophotometer**

A Custom Light Laboratory Type C Rotating Mirror Goniophotometer was used to measure candelas(intensity) at each angle of distribution as defined by IESNA for the appropriate fixture type.

Ambient temperature is set to 25°C and is measured from the center of the fixture, within 1ft from the outside of the fixture. Temperature is maintained at 25°C throughout the testing process and the sample is stabilized for at least 30mins and longer as necessary for the sample to achieve stabilization.

Electrical measurements are measured using the listed equipment.

# Spectral Measurements - Integrating Sphere

A Sensing Spectroradiometer SPR-3000, in conjunction with Light Laboratory 2 meter integrating sphere was used to measure chromaticity coordinates, correlated color temperature(CCT) and the color rendering index(CRI) for each sample.

Ambient temperature is set to 25°C and is measured from the center of the fixture, within 1ft from the outside of the fixture. Temperature is maintained at 25°C throughout the testing process and the sample is stabilized for at least 30mins and longer as necessary for the sample to achieve stabilization.

Electrical measurements are measured using the listed equipment.

Disclaimers: This report must not be used by the customer to claim product ceragency of Federal Government.	rtification, approval or endorsement by NVLAP, NIST or any
Report Prepared by : Joseph Shin	
Test Report Released by:	Test Report Reviewed by:

Jeff Ahn Engineering Manager

Um

Steve Kang Quality Assurance

Steveling

\*Attached are photometric data reports. Total number of pages: 9

<sup>\*</sup>All Results in accordance to IESNA LM-79-2008: Approved Method for the Electrical and Photometric Testing of Solid-State Lighting.



8165 E. Kaiser Blvd. Anaheim, CA 92808 www.lightlaboratory.com

# **Photometric Test Report**

**IES INDOOR REPORT** 

PHOTOMETRIC FILENAME: L121706510.IES

## **DESCRIPTION INFORMATION (From Photometric File)**

IESNA:LM-63-2002

[TEST] L121706510

[TESTLAB] LIGHT LABORATORY, INC. (www.lightlaboratory.com)

[ISSUEDATE] 1/17/2018

[MANUFAC] Number Eight Lighting Company

[LUMCAT] 804/K2-WD-15/DIM1-8-1000-WD with FR-LG-P-1-WH/NL trim

[LUMINAIRE] LED Recessed Downlight, 15° Beam Spread, 0° Aiming Angle,

[MORE] 2.75" Dia. Aperture Trim

[BALLASTCAT] IntuitiveSystems ISD-701-350-15-D

[OTHER] INDICATING THE CANDELA VALUES ARE ABSOLUTE AND

[MORE] SHOULD NOT BE FACTORED FOR DIFFERENT LAMP RATINGS.

[INPUT] 120VAC, 14.48W

[TEST PROCEDURE] IESNA:LM-79-08

## **CHARACTERISTICS**

Lumens Per Lamp	N.A. (absolute)
Total Lamp Lumens	N.A. (absolute)
Luminaire Lumens	899 `
Total Luminaire Efficiency	N.A.
Luminaire Efficacy Rating (LER)	62
Total Luminaire Watts	14.48
Ballast Factor	1.00
CIE Type	Direct
Spacing Criterion (0-180)	0.40
Spacing Criterion (90-270)	0.40
Spacing Criterion (Diagonal)	0.42
Basic Luminous Shape	Circular
Luminous Length (0-180)	0.23 ft (Diameter
Luminaua Midth (00 070)	0.00 ft (Diameter

Luminous Width (90-270) 0.23 ft (Diameter)

Luminous Height 0.00 ft

## LUMINANCE DATA (cd/sq.m)

Angle In Degrees	Average 0-Deg	Average 45-Deg	Average 90-Deg
45	8419	8419	8419
55	1354	1354	1354
65	612	612	612
75	0	0	0
85	0	0	0

PHOTOMETRIC FILENAME: L121706510.IES

# **CANDELA TABULATION**

	<u>0</u>
0.0	3938
1.0	3978
2.0	3928
3.0	3848
4.0	3731
5.0	3575
6.0	3381
7.0	3153
8.0	2902
9.0	2636
10.0	2369
12.0	1863
14.0	1437
16.0	1101
18.0	837
20.0	634
22.5	447
25.0 27.5	320 233
27.5 30.0	233 172
35.0	91
40.0	47
45.0	23
50.0	8
55.0	3
60.0	1
65.0	1
70.0	Ö
75.0	0
80.0	0
85.0	Ö
90.0	Ö
	-

PHOTOMETRIC FILENAME: L121706510.IES

# **ZONAL LUMEN SUMMARY**

Zone	Lumens	%Lamp	%Fixt
0-20	657.79	N.A.	73.20
0-30	814.05	N.A.	90.50
0-40	875.81	N.A.	97.40
0-60	898.35	N.A.	99.90
0-80	899.09	N.A.	100.00
0-90	899.09	N.A.	100.00
10-90	597.93	N.A.	66.50
20-40	218.02	N.A.	24.20
20-50	237.25	N.A.	26.40
40-70	23.28	N.A.	2.60
60-80	0.74	N.A.	0.10
70-80	0.00	N.A.	0.00
80-90	0.00	N.A.	0.00
90-110	0.00	N.A.	0.00
90-120	0.00	N.A.	0.00
90-130	0.00	N.A.	0.00
90-150	0.00	N.A.	0.00
90-180	0.00	N.A.	0.00
110-180	0.00	N.A.	0.00
0-180	899.09	N.A.	100.00

Total Luminaire Efficiency = N.A.%

# **ZONAL LUMEN SUMMARY**

Zone	Lumens
0-10	301.15
10-20	356.63
20-30	156.27
30-40	61.75
40-50	19.23
50-60	3.32
60-70	0.74
70-80	0.00
80-90	0.00
90-100	0.00
100-110	0.00
110-120	0.00
120-130	0.00
130-140	0.00
140-150	0.00
150-160	0.00
160-170	0.00
170-180	0.00

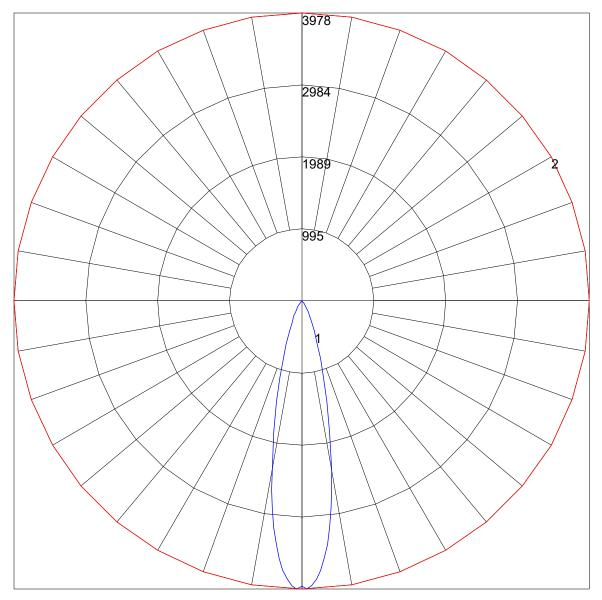
PHOTOMETRIC FILENAME: L121706510.IES

# **COEFFICIENTS OF UTILIZATION - ZONAL CAVITY METHOD**

Effective Floor Cavity Reflectance 0.20

RC	80	70	50	30	10	0
RW	70 50 30 10	70 50 30 10	50 30 10	50 30 10	50 30 10	0
0	119 119 119 119	116 116 116 116	111 111 111	106 106 106	102 102 102	100
1	115 113 111 109	112 111 109 107	107 105 104	103 102 101	99 99 98	96
2	111 107 104 101	109 105 103 100	102 100 98	99 98 96	97 95 94	93
3	10710298 95	10510197 95	98 95 93	96 94 92	94 92 90	89
4	10398 94 90	10297 93 90	95 91 89	93 90 88	91 89 87	86
5	10094 90 86	99 93 89 86	91 88 85	90 87 85	88 86 84	83
6	97 90 86 83	96 90 85 82	88 85 82	87 84 81	86 83 81	80
7	94 87 83 80	93 87 82 79	85 82 79	84 81 79	83 80 78	77
8	91 84 80 77	90 84 80 77	83 79 76	82 78 76	81 78 76	75
9	88 81 77 74	88 81 77 74	80 77 74	79 76 74	79 76 73	72
10	86 79 75 72	85 79 75 72	78 74 72	77 74 72	77 74 71	70

## **POLAR GRAPH**



Maximum Candela = 3978 Located At Horizontal Angle = 0, Vertical Angle = 1 # 1 - Vertical Plane Through Horizontal Angles (0 - 180) (Through Max. Cd.) # 2 - Horizontal Cone Through Vertical Angle (1) (Through Max. Cd.)

PHOTOMETRIC FILENAME : L121706510.IES

# ILLUMINANCE CONE DIAGRAM: BEAM (50%) MOUNT HEIGHT(Ft): 12

Illuminance at a Distance Center Beam fc Beam Width				
2.0 <del>R</del>	985 fc		0.8 ft	0.8 ft
4.0ft	246 fc	l	1.6 ft	1.6 ft
6.0R	109 fc		2.4 ft	2.5 ft
8.0 <del>R</del>	61.5 fc		3.3 ft	3.3 ft
10.0 <del>R</del>	39.4 fc		4.1 ft	4.1 ft
12.0ft	27.3 fc		4.9 ft	4.9 ft
	■ Vert. Spread: 23.0° ■ Horiz. Spread: 23.1°			