

Report No: L101605106

Date: 11/8/2016

NVLAP LAB CODE 200927-0

**Report No:** L101605106

Prepared For: Number Eight Lighting Company

526 Portal Street, Cotati, CA 94931

Model Number: 803/J2-HI-15-XX/DIM1-8-1000/FR-LG-P-1-WH/NL

Test: Photometric/Electrical Test

**Standards Used:** Appropriate part or all test guidelines were used for test performed: *IESNA LM79: 2008* Approved Methods for Electrical and Photometric Measurements of Solid-State Lighting Products *ANSI NEMA ANSLG C78.377: 2008* Specification of the Chromaticity of Solid State Lighting Products *ANSI C82.77:2002:* Harmonic Emission Limits-Related Quality Requirements for Lighting Equipment

Description of Sample: Client submitted the sample. Catalog number is 803/J2-HI-15-XX/DIM1-8-1000/FR-LG-P-1-

WH/NL . Received in working and undamaged condition. No modifications were

necessary.

**Testing Condition:** Fixture is tested with no special conditions.

Sample Arrival Date: 10/31/16

**Date of Tests:** 11/3/16 - 11/7/16

**Seasoning of Sample:** No seasoning was performed in accordance with IESNA LM-79.

# **Equipment List**

Equipment Elec				
Equipment Used	Model No	Stock No	Calibration Due Date	
Chroma Programmable AC Source	61604	PS-AC02		
Yokogawa Digital Power Meter	WT210	MT-EL06-S1	11/18/16	
Xitron Power Analyzer	2503AH	MT-EL01	11/30/16	
ITECH DC Power Supply	IT6122	PSDC-03-S1	11/17/16	
Fluke Digital Thermometer	52k/J	MT-TP02-GC	11/24/16	
LLI Type C Goniophotometer System	RMG-C-MKII	CD-LL04-GC		
LLI 2M Sphere	2MR97	CD-SN03-S2		
LLI Spectroradiometer	SPR-3000	MT-SC01-S2	Before Use	


<sup>\*</sup>All Results in accordance to IESNA LM-79-2008: Approved Method for the Electrical and Photometric Testing of Solid-State Lighting.



Report No: L101605106
Date: 11/8/2016

NVLAP LAB CODE 200927-0

Test Summary	
Manufacturer:	Number Eight Lighting Company
Model Number:	803/J2-HI-15-XX/DIM1-8-1000/FR-LG-P-1-WH/NL
Driver Model Number:	INTUITIVE SYSTEMS ISD-601-1050-15-D
Total Lumens:	936.00
Input Voltage (VAC/60Hz):	120.00
Input Current (Amp):	0.13
Input Power (W):	15.00
Input Power Factor:	0.98
Current ATHD @ 120V(%):	8%
Current ATHD @ 277V(%):	N/A
Efficacy:	62
Ambient Temperature (°C):	25.0
Stabilization Time (Hours):	1:05
Total Operating Time (Hours):	1:45
Off State Power(W):	0.00






FIG.1 LUMINAIRE

<sup>\*</sup>All Results in accordance to IESNA LM-79-2008: Approved Method for the Electrical and Photometric Testing of Solid-State Lighting.



Report No: L101605106

Date: 11/8/2016

NVLAP LAB CODE 200927-0

#### **Test Methods**

### **Photometric Measurements - Goniophotometer**

A Custom Light Laboratory Type C Rotating Mirror Goniophotometer was used to measure candelas(intensity) at each angle of distribution as defined by IESNA for the appropriate fixture type.

Ambient temperature is set to 25°C and is measured from the center of the fixture, within 1ft from the outside of the fixture. Temperature is maintained at 25°C throughout the testing process and the sample is stabilized for at least 30mins and longer as necessary for the sample to achieve stabilization.

Electrical measurements are measured using the listed equipment.

### **Spectral Measurements - Integrating Sphere**

A Sensing Spectroradiometer SPR-3000, in conjunction with Light Laboratory 2 meter integrating sphere was used to measure chromaticity coordinates, correlated color temperature(CCT) and the color rendering index(CRI) for each sample.

Ambient temperature is set to 25°C and is measured from the center of the fixture, within 1ft from the outside of the fixture. Temperature is maintained at 25°C throughout the testing process and the sample is stabilized for at least 30mins and longer as necessary for the sample to achieve stabilization.

Electrical measurements are measured using the listed equipment.

#### Disclaimers:

This report must not be used by the customer to claim product certification, approval or endorsement by NVLAP, NIST or any agency of Federal Government.

Report Prepared by: Dennis Malonzo

Test Report Released by:

Jeff Ahn Engineering Manager

UM

Steve Kang
Quality Assurance

Test Report Reviewed by:

\*Attached are photometric data reports. Total number of pages: 9



8165 E. Kaiser Blvd. Anaheim, CA 92808

p. 714.282.2270

f. 714.676.5558

# **Photometric Test Report**

**IES INDOOR REPORT** 

PHOTOMETRIC FILENAME: L101605106.IES

#### **DESCRIPTION INFORMATION (From Photometric File)**

IESNA:LM-63-2002

[TEST] L101605106

[TESTLAB] LIGHT LABORATORY, INC.

[ISSUEDATE] 11/04/2016

[MANUFAC] Number Eight Lighting Company

[LUMCAT] 803/J2-HI-15-XX/DIM1-8-1000/FR-LG-P-1-WH/NL

[LUMINAIRE] LED Recessed Adjustable Downlight, 15° Beam Spread, 2.75" DIAMETER Aperture Trim

[BALLASTCAT] INTUITIVE SYSTEMS ISD-601-1050-15-D

[LAMPPOSITION] 0,0

[LAMPCAT] N/A

[OTHER] INDICATING THE CANDELA VALUES ARE ABSOLUTE AND

[MORE] SHOULD NOT BE FACTORED FOR DIFFERENT LAMP RATINGS.

[INPUT] 120VAC, 15.00W

[TEST PROCEDURE] IESNA:LM-79-08

#### **CHARACTERISTICS**

Lumens Per Lamp	N.A. (absolute)
Total Lamp Lumens	N.A. (absolute)
Luminaire Lumens	936
Total Luminaire Efficiency	N.A.
Luminaire Efficacy Rating (LER)	62
Total Luminaire Watts	15
Ballast Factor	1.00
CIE Type	Direct
Spacing Criterion (0-180)	0.32
Spacing Criterion (90-270)	0.32
Spacing Criterion (Diagonal)	0.36
Basic Luminous Shape	Circular
Luminous Length (0-180)	0.23 ft (Diamete
Luminous Width (90-270)	0.23 ft (Diamete

Luminous Height 0.00 ft

#### LUMINANCE DATA (cd/sq.m)

Angle In Degrees	Average 0-Deg	Average 45-Deg	Average 90-Deg
45	2745	2745	2745
55	903	903	903
65	1225	1225	1225
75	2000	2000	2000
85	2970	2970	2970

# **IES INDOOR REPORT**

PHOTOMETRIC FILENAME: L101605106.IES

# **CANDELA TABULATION**

0.0 1.0 3.0 5.0 7.0 9.0 11.0 13.0 15.0 17.0 19.5 22.5 25.5 29.0 33.0 37.5 42.5 47.5 55.0 65.0 75.0	<u>0</u> 5705 5684 5347 4669 3827 2960 2225 1666 1258 953 664 417 262 155 84 37 11 4 2
85.0	1
	0
90.0	U

# **IES INDOOR REPORT**

PHOTOMETRIC FILENAME: L101605106.IES

## **ZONAL LUMEN SUMMARY**

Zone	Lumens	%Lamp	%Fixt
0-20	726.49	N.A.	77.60
0-30	872.27	N.A.	93.20
0-40	916.48	N.A.	98.00
0-60	929.77	N.A.	99.40
0-80	933.73	N.A.	99.80
0-90	935.62	N.A.	100.00
10-90	610.38	N.A.	65.20
20-40	190.00	N.A.	20.30
20-50	201.36	N.A.	21.50
40-70	15.18	N.A.	1.60
60-80	3.96	N.A.	0.40
70-80	2.06	N.A.	0.20
80-90	1.89	N.A.	0.20
90-110	0.00	N.A.	0.00
90-120	0.00	N.A.	0.00
90-130	0.00	N.A.	0.00
90-150	0.00	N.A.	0.00
90-180	0.00	N.A.	0.00
110-180	0.00	N.A.	0.00
0-180	935.62	N.A.	100.00

Total Luminaire Efficiency = N.A.%

## **ZONAL LUMEN SUMMARY**

Lumens
325.24
401.25
145.78
44.22
11.36
1.92
1.90
2.06
1.89
0.00
0.00
0.00
0.00
0.00
0.00
0.00
0.00
0.00

#### **IES INDOOR REPORT**

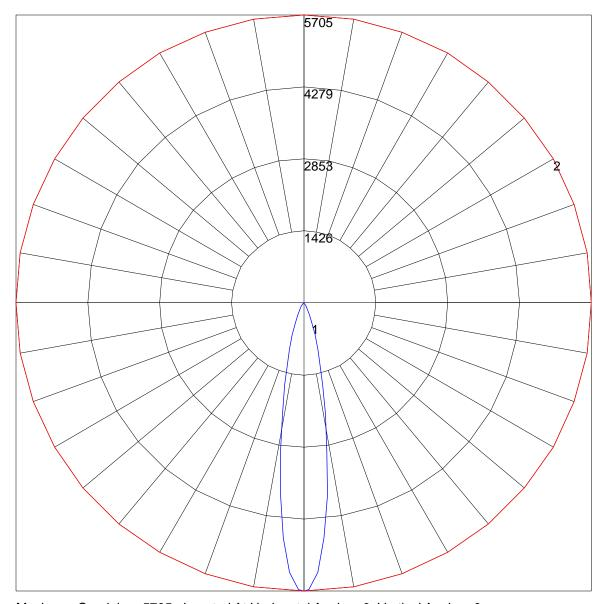
PHOTOMETRIC FILENAME: L101605106.IES

# **COEFFICIENTS OF UTILIZATION - ZONAL CAVITY METHOD**

Effective Floor Cavity Reflectance 0.20

RC	80	70	50	30	10	0
RW	70 50 30 10	70 50 30 10	50 30 10	50 30 10	50 30 10	0
0	119 119 119 119	116 116 116 116	111 111 111	106 106 106	102102102	100
1	115 113 111 109	112 110 109 107	106 105 104	103 102 101	99 99 98	96
2	111 107 104 102	109106103100	102 100 98	100 98 96	97 95 94	93
3	10710299 96	10510198 95	99 96 94	96 94 92	94 92 91	90
4	10498 94 91	10297 94 91	95 92 90	93 91 89	92 90 88	87
5	10195 90 87	99 94 90 87	92 89 86	91 88 86	89 87 85	84
6	98 91 87 84	96 91 87 84	89 86 83	88 85 83	87 84 82	81
7	95 88 84 81	94 88 84 81	87 83 80	86 82 80	85 82 80	79
8	92 86 81 78	91 85 81 78	84 81 78	83 80 78	82 80 77	76
9	90 83 79 76	89 83 79 76	82 78 76	81 78 75	80 77 75	74
10	87 81 76 74	87 80 76 74	80 76 74	79 76 73	78 75 73	72

#### **POLAR GRAPH**



Maximum Candela = 5705 Located At Horizontal Angle = 0, Vertical Angle = 0 # 1 - Vertical Plane Through Horizontal Angles (0 - 180) (Through Max. Cd.) # 2 - Horizontal Cone Through Vertical Angle (0) (Through Max. Cd.)

# **SAMPLE Illuminance cone diagram**

Mounting Height = 12 ft.

Illuminance at a Distance				
	Center Beam fc	Beam Width		
2.0 <del>R</del> -	1,426 fc	0.7 ft		
4.0ft -	357 fc	1.3 ft		
6.0 <del>R</del> -	158 fc	2.0 ft		
8.0A	89.1 fc	2.6 ft		
10.0ft	57.1 fc	3.3 ft		
12.0ft	39.6 fc	4.0 ft		
■ Beam Spread: 18.7°				