



Report No:	L121706435	Issue Date: 1/10/2018
Report Prepared F	or: Number Eight Lighting Company 526 Portal Street, Cotati, CA 94931	
Model Number:	804/J2-HI-25/DIM1-8-1400 with FR-LG-P-1-WH/NL trim	
Test:	Photometric/Electrical Test	
Standards Used:	Appropriate part or all test guidelines were used for test performed:	

*Standards Used:* Appropriate part or all test guidelines were used for test performed: *IESNA LM79: 2008* Approved Methods for Electrical and Photometric Measurements of Solid-State Lighting Products *ANSI NEMA ANSLG C78.377: 2008* Specification of the Chromaticity of Solid State Lighting Products *ANSI C82.77:2002:* Harmonic Emission Limits-Related Quality Requirements for Lighting Equipment

Description of Sample:	Client submitted the sample. Received in working and undamaged condition. No
	modifications were necessary.

Testing Condition: Fixture is tested with no special conditions.

Seasoning of Sample:	No seasonin	a was n	erformed in accordance with IESNA LM-79.
Date of Tests:	1/7/18	-	1/10/18
Sample Arrival Date:	1/2/18		


Model No 61604	Stock No PS-AC02	Calibration Due Date
M/T040		
WT210	MT-EL06-S4	1/9/19
1747	PS-DC04	1/10/19
52K/J	MT-TP05	1/10/19
RMG-C-MKII	CD-LL04-GC	
2MR97	CD-SN03-S2	
SPR-3000	MT-SC01-S2	Before Use
	1747 52K/J RMG-C-MKII 2MR97	1747PS-DC0452K/JMT-TP05RMG-C-MKIICD-LL04-GC2MR97CD-SN03-S2

\*All Results in accordance to IESNA LM-79-2008: Approved Method for the Electrical and Photometric Testing of Solid-State Lighting.

8165 E Kaiser Blvd. Anaheim, CA 92808 www.lightlaboratory.com



Test Summary				
Manufacturer:	Number Eight Lighting Company			
Model Number:	804/J2-HI-25/DIM1-8-1400 with FR-LG-P-1-WH/NL trim			
Driver Model Number:	IntuitiveSystems ISD-701-1400-20-D			
Total Lumens:	944.49			
Input Voltage (VAC/60Hz):	120.00			
Input Current (Amp):	0.17			
Input Power (W):	20.48			
Input Power Factor:	0.99			
Current ATHD @ 120V(%):	8%			
Current ATHD @ 277V(%):	N/A			
Efficacy:	46			
Ambient Temperature (°C):	25.0			
Stabilization Time (Hours):	0:50			
Total Operating Time (Hours):	1:20			






FIG. 1 LUMINAIRE

\*All Results in accordance to IESNA LM-79-2008: Approved Method for the Electrical and Photometric Testing of Solid-State Lighting.





#### **Test Methods**

#### **Photometric Measurements - Goniophotometer**

A Custom Light Laboratory Type C Rotating Mirror Goniophotometer was used to measure candelas(intensity) at each angle of distribution as defined by IESNA for the appropriate fixture type.

Ambient temperature is set to 25°C and is measured from the center of the fixture, within 1ft from the outside of the fixture. Temperature is maintained at 25°C throughout the testing process and the sample is stabilized for at least 30mins and longer as necessary for the sample to achieve stabilization.

Electrical measurements are measured using the listed equipment.

#### **Spectral Measurements - Integrating Sphere**

A Sensing Spectroradiometer SPR-3000, in conjunction with Light Laboratory 2 meter integrating sphere was used to measure chromaticity coordinates, correlated color temperature(CCT) and the color rendering index(CRI) for each sample.

Ambient temperature is set to 25°C and is measured from the center of the fixture, within 1ft from the outside of the fixture. Temperature is maintained at 25°C throughout the testing process and the sample is stabilized for at least 30mins and longer as necessary for the sample to achieve stabilization.

Electrical measurements are measured using the listed equipment.

Disclaimers:

This report must not be used by the customer to claim product certification, approval or endorsement by NVLAP, NIST or any agency of Federal Government.

Report Prepared by : Joseph Shin

Test Report Released by:

UME

Jeff Ahn Engineering Manager

Test Report Reviewed by:

enelis,

Steve Kang Quality Assurance

\*Attached are photometric data reports. Total number of pages: 9



# **Photometric Test Report**

#### IES INDOOR REPORT PHOTOMETRIC FILENAME : L121706435.IES

# **DESCRIPTION INFORMATION (From Photometric File)**

IESNA:LM-63-2002 [TEST] L121706435 [TESTLAB] LIGHT LABORATORY, INC. (www.lightlaboratory.com) [ISSUEDATE] 1/10/2018 [MANUFAC] Number Eight Lighting Company [LUMCAT] 804/J2-HI-25/DIM1-8-1400 with FR-LG-P-1-WH/NL trim [LUMINAIRE] LED Recessed Downlight, 25° Beam Spread, 0° Aiming Angle, [MORE] 2.75" Dia. Aperture Trim [BALLASTCAT] IntuitiveSystems ISD-701-1400-20-D [OTHER] INDICATING THE CANDELA VALUES ARE ABSOLUTE AND [MORE] SHOULD NOT BE FACTORED FOR DIFFERENT LAMP RATINGS. [INPUT] 120VAC, 20.48W [TEST PROCEDURE] IESNA:LM-79-08

# CHARACTERISTICS

Lumens Per Lamp Total Lamp Lumens Luminaire Lumens	N.A. (absolute) N.A. (absolute) 944
Total Luminaire Efficiency	N.A.
Luminaire Efficacy Rating (LER)	46
Total Luminaire Watts	20.48
Ballast Factor	1.00
CIE Type	Direct
Spacing Criterion (0-180)	0.46
Spacing Criterion (90-270)	0.46
Spacing Criterion (Diagonal)	0.48
Basic Luminous Shape	Circular
Luminous Length (0-180)	0.23 ft (Diameter)
Luminous Width (90-270)	0.23 ft (Diameter)
Luminous Height	0.00 ft

#### LUMINANCE DATA (cd/sq.m)

Angle In	Average	Average	Average
Degrees	0-Deg	45-Deg	90-Deg
45	4026	4026	4026
55	903	903	903
65 75	0	0	0
85	0	Õ	Õ

#### **CANDELA TABULATION**

<u>0</u> 3442 0.0 1.0 3478 2.0 3436 3.0 3368 4.0 3274 5.0 3156 6.0 3017 7.0 2863 8.0 2697 9.0 2524 10.0 2346 12.0 1988 14.0 1643 16.0 1325 18.0 1037 20.0 790 22.5 547 25.0 378 27.5 267 30.0 192 35.0 93 40.0 38 45.0 11 50.0 4 55.0 2 60.0 0 65.0 0 70.0 0 75.0 0 80.0 0 0 85.0

90.0

0

#### ZONAL LUMEN SUMMARY

Zone	Lumens	%Lamp	%Fixt
0-20	679.95	N.A.	72.00
0-30	866.80	N.A.	91.80
0-40	930.62	N.A.	98.50
0-60	944.49	N.A.	100.00
0-80	944.49	N.A.	100.00
0-90	944.49	N.A.	100.00
10-90	669.98	N.A.	70.90
20-40	250.67	N.A.	26.50
20-50	262.77	N.A.	27.80
40-70	13.87	N.A.	1.50
60-80	0.00	N.A.	0.00
70-80	0.00	N.A.	0.00
80-90	0.00	N.A.	0.00
90-110	0.00	N.A.	0.00
90-120	0.00	N.A.	0.00
90-130	0.00	N.A.	0.00
90-150	0.00	N.A.	0.00
90-180	0.00	N.A.	0.00
110-180	0.00	N.A.	0.00
0-180	944.49	N.A.	100.00

Total Luminaire Efficiency = N.A.%

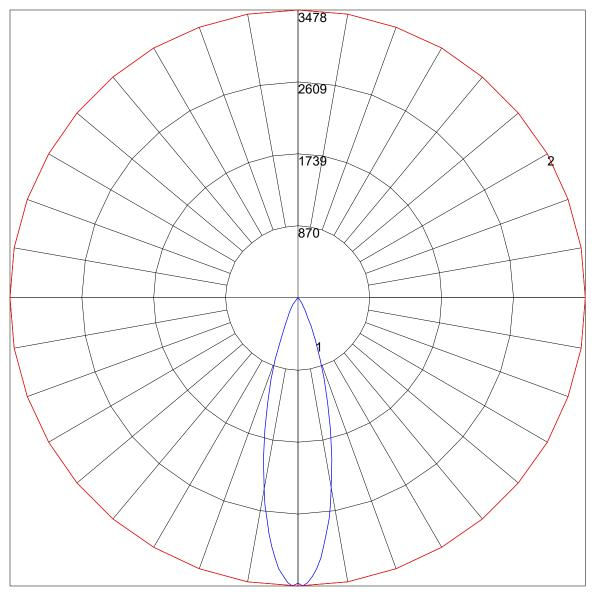
#### ZONAL LUMEN SUMMARY

Zone	Lumens
0-10	274.52
10-20	405.44
20-30	186.85
30-40	63.82
40-50	12.10
50-60	1.77
60-70	0.00
70-80	0.00
80-90	0.00
90-100	0.00
100-110	0.00
110-120	0.00
120-130	0.00
130-140	0.00
140-150	0.00
150-160	0.00
160-170	0.00
170-180	0.00

# **COEFFICIENTS OF UTILIZATION - ZONAL CAVITY METHOD**

Effective Floor Cavity Reflectance 0.20

# POLAR GRAPH



Maximum Candela = 3478 Located At Horizontal Angle = 0, Vertical Angle = 1 # 1 - Vertical Plane Through Horizontal Angles (0 - 180) (Through Max. Cd.) # 2 - Horizontal Cone Through Vertical Angle (1) (Through Max. Cd.)

# ILLUMINANCE CONE DIAGRAM: BEAM (50%) MOUNT HEIGHT(Ft): 12

Illuminance at a Distance				
	Center Beam fc		Beam Widt	:h
2.0 <del>R</del>	861 fc	L	1.0 ft	1.0 ft
4.08	215 fc	L	1.9 ft	1.9 ft
6.0R	95.6 fc		2.9 ft	2.9 ft
8.0 <del>R</del>	53.8 fc		3.8 ft	3.8 ft
10.0 <del>R</del>	34.4 fc		4.8 ft	4.8 ft
12.0 <del>R</del>	23.9 fc		5.7 ft	5.8 ft
Vert. Spread: 26.9° Horiz. Spread: 26.9°				