



Report No: L121706477 Issue Date: 1/16/2018

Report Prepared For: Number Eight Lighting Company

526 Portal Street, Cotati, CA 94931

Model Number: 804/J2-WD-40/DIM1-8-1000-WD with FR-LG-P-1-WH/NL trim

Test: Photometric/Electrical Test

**Standards Used:** Appropriate part or all test guidelines were used for test performed: *IESNA LM79: 2008* Approved Methods for Electrical and Photometric Measurements of Solid-State Lighting Products *ANSI NEMA ANSLG C78.377: 2008* Specification of the Chromaticity of Solid State Lighting Products *ANSI C82.77:2002:* Harmonic Emission Limits-Related Quality Requirements for Lighting Equipment

Description of Sample: Client submitted the sample. Received in working and undamaged condition. No

modifications were necessary.

**Testing Condition:** Fixture is tested with no special conditions.

Sample Arrival Date: 1/2/18

**Date of Tests:** 1/10/18 - 1/16/18

**Seasoning of Sample:** No seasoning was performed in accordance with IESNA LM-79.


#### **Equipment List**

| Equipment Used                    | Model No   | Stock No   | Calibration Due Date |
|-----------------------------------|------------|------------|----------------------|
| Chroma Programmable AC Source     | 61604      | PS-AC02    |                      |
| Yokogawa Digital Power Meter      | WT210      | MT-EL06-S4 | 1/9/19               |
| BK PRECISION                      | 1747       | PS-DC04    | 1/10/19              |
| Fluke Digital Thermometer         | 52K/J      | MT-TP05    | 1/10/19              |
| LLI Type C Goniophotometer System | RMG-C-MKII | CD-LL04-GC |                      |
| LLI 2M Sphere                     | 2MR97      | CD-SN03-S2 |                      |
| LLI Spectroradiometer             | SPR-3000   | MT-SC01-S2 | Before Use           |

<sup>\*</sup>All Results in accordance to IESNA LM-79-2008: Approved Method for the Electrical and Photometric Testing of Solid-State Lighting.

NVLAP LAB CODE 200927-0

| Test Summary                  |   |
|-------------------------------|---|
| Manufacturer:                 | Number Eight Lighting Company                         |
| Model Number:                 | 804/J2-WD-40/DIM1-8-1000-WD with FR-LG-P-1-WH/NL trim |
| Driver Model Number:          | IntuitiveSystems ISD-701-350-15-D                     |
| Total Lumens:                 | 803.91  |
| Input Voltage (VAC/60Hz):     | 120.00  |
| Input Current (Amp):          | 0.12  |
| Input Power (W):              | 14.25   |
| Input Power Factor:           | 0.98  |
| Current ATHD @ 120V(%):       | 6%  |
| Current ATHD @ 277V(%):       | N/A   |
| Efficacy:                     | 56  |
| Ambient Temperature (°C):     | 25.0  |
| Stabilization Time (Hours):   | 0:40  |
| Total Operating Time (Hours): | 1:20  |






FIG. 1 LUMINAIRE

<sup>\*</sup>All Results in accordance to IESNA LM-79-2008: Approved Method for the Electrical and Photometric Testing of Solid-State Lighting.





#### **Test Methods**

## **Photometric Measurements - Goniophotometer**

A Custom Light Laboratory Type C Rotating Mirror Goniophotometer was used to measure candelas(intensity) at each angle of distribution as defined by IESNA for the appropriate fixture type.

Ambient temperature is set to 25°C and is measured from the center of the fixture, within 1ft from the outside of the fixture. Temperature is maintained at 25°C throughout the testing process and the sample is stabilized for at least 30mins and longer as necessary for the sample to achieve stabilization.

Electrical measurements are measured using the listed equipment.

## Spectral Measurements - Integrating Sphere

A Sensing Spectroradiometer SPR-3000, in conjunction with Light Laboratory 2 meter integrating sphere was used to measure chromaticity coordinates, correlated color temperature(CCT) and the color rendering index(CRI) for each sample.

Ambient temperature is set to 25°C and is measured from the center of the fixture, within 1ft from the outside of the fixture. Temperature is maintained at 25°C throughout the testing process and the sample is stabilized for at least 30mins and longer as necessary for the sample to achieve stabilization.

Electrical measurements are measured using the listed equipment.

| This report m | ust not be | used | by the | ( |
|---------------|------------|------|--------|---|
|---------------|------------|------|--------|---|

customer to claim product certification, approval or endorsement by NVLAP, NIST or any agency of Federal Government.

Report Prepared by: Joseph Shin

Test Report Released by:

Test Report Reviewed by:

Jeff Ahn

Disclaimers:

**Engineering Manager** 

Steve Kang

**Quality Assurance** 

<sup>\*</sup>Attached are photometric data reports. Total number of pages: 9

<sup>\*</sup>All Results in accordance to IESNA LM-79-2008: Approved Method for the Electrical and Photometric Testing of Solid-State Lighting.



# **Photometric Test Report**

**IES INDOOR REPORT** 

PHOTOMETRIC FILENAME: L121706477.IES

## **DESCRIPTION INFORMATION (From Photometric File)**

IESNA:LM-63-2002

[TEST] L121706477

[TESTLAB] LIGHT LABORATORY, INC. (www.lightlaboratory.com)

[ISSUEDATE] 1/16/2018

[MANUFAC] Number Eight Lighting Company

[LUMCAT] 804/J2-WD-40/DIM1-8-1000-WD with FR-LG-P-1-WH/NL trim

[LUMINAIRE] LED Recessed Downlight, 40° Beam Spread, 0° Aiming Angle,

[MORE] 2.75" Dia. Aperture Trim

[BALLASTCAT] IntuitiveSystems ISD-701-350-15-D

[OTHER] INDICATING THE CANDELA VALUES ARE ABSOLUTE AND

[MORE] SHOULD NOT BE FACTORED FOR DIFFERENT LAMP RATINGS.

[INPUT] 120VAC, 14.25W

[TEST PROCEDURE] IESNA:LM-79-08

#### **CHARACTERISTICS**

| Lumens Per Lamp                 | N.A. (absolute)   |
|---------------------------------|-------------------|
| Total Lamp Lumens               | N.A. (absolute)   |
| Luminaire Lumens                | 804               |
| Total Luminaire Efficiency      | N.A.              |
| Luminaire Efficacy Rating (LER) | 56                |
| Total Luminaire Watts           | 14.25             |
| Ballast Factor                  | 1.00              |
| CIE Type                        | Direct            |
| Spacing Criterion (0-180)       | 0.60              |
| Spacing Criterion (90-270)      | 0.60              |
| Spacing Criterion (Diagonal)    | 0.62              |
| Basic Luminous Shape            | Circular          |
| Luminous Length (0-180)         | 0.23 ft (Diameter |
| 1 (00 070)                      | 0.00 (1./10:1     |

Luminous Width (90-270) 0.23 ft (Diameter)

Luminous Height 0.00 ft

## LUMINANCE DATA (cd/sq.m)

| Angle In<br>Degrees | Average<br>0-Deg | Average<br>45-Deg | Average<br>90-Deg |
|---------------------|------------------|-------------------|-------------------|
| 45                  | 11713            | 11713             | 11713             |
| 55                  | 2256             | 2256              | 2256              |
| 65                  | 0                | 0                 | 0                 |
| 75                  | 0                | 0                 | 0                 |
| 85                  | 0                | 0                 | 0                 |

PHOTOMETRIC FILENAME: L121706477.IES

# **CANDELA TABULATION**

|              | 0                |
|--------------|------------------|
| 0.0          | <del>1</del> 704 |
| 1.0          | 1724             |
| 2.0          | 1712             |
| 3.0          | 1694             |
| 4.0          | 1669             |
| 5.0          | 1637             |
| 6.0          | 1600             |
| 7.0          | 1558             |
| 8.0          | 1511             |
| 9.0          | 1459             |
| 10.0         | 1404             |
| 12.0         | 1284             |
| 14.0         | 1153             |
| 16.0         | 1017             |
| 18.0         | 881              |
| 20.0         | 752              |
| 22.5         | 603              |
| 25.0<br>27.5 | 475<br>371       |
| 27.5<br>30.0 | 285              |
| 35.0         | 153              |
| 40.0         | 73               |
| 45.0         | 32               |
| 50.0         | 14               |
| 55.0         | 5                |
| 60.0         | 1                |
| 65.0         | 0                |
| 70.0         | Ö                |
| 75.0         | Ö                |
| 80.0         | Ö                |
| 85.0         | Ō                |
| 90.0         | 0                |
|              |                  |

PHOTOMETRIC FILENAME: L121706477.IES

## **ZONAL LUMEN SUMMARY**

| Zone    | Lumens | %Lamp | %Fixt  |
|---------|--------|-------|--------|
| 0-20    | 445.85 | N.A.  | 55.50  |
| 0-30    | 667.21 | N.A.  | 83.00  |
| 0-40    | 769.41 | N.A.  | 95.70  |
| 0-60    | 803.67 | N.A.  | 100.00 |
| 0-80    | 803.91 | N.A.  | 100.00 |
| 0-90    | 803.91 | N.A.  | 100.00 |
| 10-90   | 655.16 | N.A.  | 81.50  |
| 20-40   | 323.56 | N.A.  | 40.20  |
| 20-50   | 352.30 | N.A.  | 43.80  |
| 40-70   | 34.50  | N.A.  | 4.30   |
| 60-80   | 0.24   | N.A.  | 0.00   |
| 70-80   | 0.00   | N.A.  | 0.00   |
| 80-90   | 0.00   | N.A.  | 0.00   |
| 90-110  | 0.00   | N.A.  | 0.00   |
| 90-120  | 0.00   | N.A.  | 0.00   |
| 90-130  | 0.00   | N.A.  | 0.00   |
| 90-150  | 0.00   | N.A.  | 0.00   |
| 90-180  | 0.00   | N.A.  | 0.00   |
| 110-180 | 0.00   | N.A.  | 0.00   |
| 0-180   | 803.91 | N.A.  | 100.00 |

Total Luminaire Efficiency = N.A.%

## **ZONAL LUMEN SUMMARY**

| Zone    | Lumens |
|---------|--------|
| 0-10    | 148.75 |
| 10-20   | 297.09 |
| 20-30   | 221.36 |
| 30-40   | 102.20 |
| 40-50   | 28.74  |
| 50-60   | 5.52   |
| 60-70   | 0.24   |
| 70-80   | 0.00   |
| 80-90   | 0.00   |
| 90-100  | 0.00   |
| 100-110 | 0.00   |
| 110-120 | 0.00   |
| 120-130 | 0.00   |
| 130-140 | 0.00   |
| 140-150 | 0.00   |
| 150-160 | 0.00   |
| 160-170 | 0.00   |
| 170-180 | 0.00   |

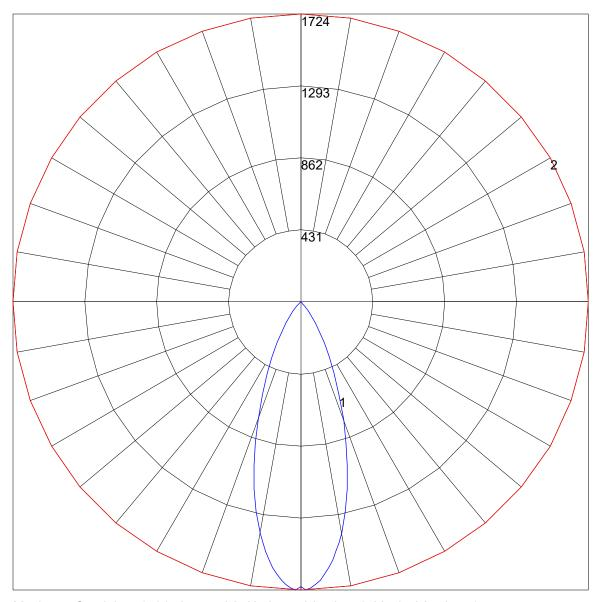
PHOTOMETRIC FILENAME: L121706477.IES

# **COEFFICIENTS OF UTILIZATION - ZONAL CAVITY METHOD**

Effective Floor Cavity Reflectance 0.20

| RC | 80              | 70              | 50          | 30          | 10          | 0   |
|----|-----------------|-----------------|-------------|-------------|-------------|-----|
| RW | 70 50 30 10     | 70 50 30 10     | 50 30 10    | 50 30 10    | 50 30 10    | 0   |
|    |                 |                 |             |             |             |     |
| 0  | 119 119 119 119 | 116 116 116 116 | 111 111 111 | 106 106 106 | 102 102 102 | 100 |
| 1  | 114 112 109 107 | 112 110 108 106 | 106 104 102 | 102 101 99  | 98 97 97    | 95  |
| 2  | 109 105 101 98  | 107 103 100 97  | 10098 95    | 97 95 93    | 95 93 91    | 90  |
| 3  | 10599 95 91     | 10398 94 90     | 95 92 89    | 93 90 88    | 91 88 86    | 85  |
| 4  | 10094 89 85     | 99 93 88 85     | 90 87 84    | 89 85 83    | 87 84 82    | 80  |
| 5  | 96 89 84 80     | 95 88 83 80     | 86 82 79    | 85 81 78    | 83 80 78    | 76  |
| 6  | 92 84 79 75     | 91 84 79 75     | 82 78 75    | 81 77 74    | 80 76 74    | 72  |
| 7  | 88 80 75 71     | 87 80 75 71     | 78 74 71    | 77 73 70    | 76 73 70    | 69  |
| 8  | 85 77 71 68     | 84 76 71 68     | 75 71 67    | 74 70 67    | 73 70 67    | 66  |
| 9  | 82 73 68 65     | 81 73 68 64     | 72 67 64    | 71 67 64    | 70 67 64    | 63  |
| 10 | 79 70 65 62     | 78 70 65 62     | 69 64 61    | 68 64 61    | 68 64 61    | 60  |

## **POLAR GRAPH**



Maximum Candela = 1724 Located At Horizontal Angle = 0, Vertical Angle = 1 # 1 - Vertical Plane Through Horizontal Angles (0 - 180) (Through Max. Cd.) # 2 - Horizontal Cone Through Vertical Angle (1) (Through Max. Cd.)

PHOTOMETRIC FILENAME: L121706477.IES

# **ILLUMINANCE CONE DIAGRAM: BEAM (50%)**

**MOUNT HEIGHT(Ft): 12** 

