



Report No: L121706456 Issue Date: 1/15/2018

Report Prepared For: Number Eight Lighting Company

526 Portal Street, Cotati, CA 94931

Model Number: 804/K2-HI-25/DIM1-8-1400 with FS-LG-P-1-WH/NL trim

Test: Photometric/Electrical Test

Standards Used: Appropriate part or all test guidelines were used for test performed: *IESNA LM79: 2008* Approved Methods for Electrical and Photometric Measurements of Solid-State Lighting Products *ANSI NEMA ANSLG C78.377: 2008* Specification of the Chromaticity of Solid State Lighting Products *ANSI C82.77:2002:* Harmonic Emission Limits-Related Quality Requirements for Lighting Equipment

Description of Sample: Client submitted the sample. Received in working and undamaged condition. No

modifications were necessary.

Testing Condition: Fixture is tested with no special conditions.

Sample Arrival Date: 1/2/18

Date of Tests: 1/8/18 - 1/15/18


Seasoning of Sample: No seasoning was performed in accordance with IESNA LM-79.

Equipment List

Equipment Used	Model No	Stock No	Calibration Due Date
Chroma Programmable AC Source	61604	PS-AC02	
Yokogawa Digital Power Meter	WT210	MT-EL06-S4	1/9/19
BK PRECISION	1747	PS-DC04	1/10/19
Fluke Digital Thermometer	52K/J	MT-TP05	1/10/19
LLI Type C Goniophotometer System	RMG-C-MKII	CD-LL04-GC	
LLI 2M Sphere	2MR97	CD-SN03-S2	
LLI Spectroradiometer	SPR-3000	MT-SC01-S2	Before Use

^{*}All Results in accordance to IESNA LM-79-2008: Approved Method for the Electrical and Photometric Testing of Solid-State Lighting.

Test Summary	
Manufacturer:	Number Eight Lighting Company
Model Number:	804/K2-HI-25/DIM1-8-1400 with FS-LG-P-1-WH/NL trim
Driver Model Number:	IntuitiveSystems ISD-701-1400-20-D
Total Lumens:	1016.90
Input Voltage (VAC/60Hz):	120.00
Input Current (Amp):	0.17
Input Power (W):	20.32
Input Power Factor:	0.99
Current ATHD @ 120V(%):	7%
Current ATHD @ 277V(%):	N/A
Efficacy:	50
Ambient Temperature (°C):	25.0
Stabilization Time (Hours):	0:40
Total Operating Time (Hours):	1:20






FIG. 1 LUMINAIRE

^{*}All Results in accordance to IESNA LM-79-2008: Approved Method for the Electrical and Photometric Testing of Solid-State Lighting.





Test Methods

Photometric Measurements - Goniophotometer

A Custom Light Laboratory Type C Rotating Mirror Goniophotometer was used to measure candelas(intensity) at each angle of distribution as defined by IESNA for the appropriate fixture type.

Ambient temperature is set to 25°C and is measured from the center of the fixture, within 1ft from the outside of the fixture. Temperature is maintained at 25°C throughout the testing process and the sample is stabilized for at least 30mins and longer as necessary for the sample to achieve stabilization.

Electrical measurements are measured using the listed equipment.

Spectral Measurements - Integrating Sphere

A Sensing Spectroradiometer SPR-3000, in conjunction with Light Laboratory 2 meter integrating sphere was used to measure chromaticity coordinates, correlated color temperature(CCT) and the color rendering index(CRI) for each sample.

Ambient temperature is set to 25°C and is measured from the center of the fixture, within 1ft from the outside of the fixture. Temperature is maintained at 25°C throughout the testing process and the sample is stabilized for at least 30mins and longer as necessary for the sample to achieve stabilization.

Electrical measurements are measured using the listed equipment.

Disclaimers: This report must not be used by the customer to claim product certification, approval or endorsement by NVLAP, NIST or any agency of Federal Government.				
Report Prepared by : Joseph Shin				
Test Report Released by:	Test Report Reviewed by:			

Jeff Ahn Engineering Manager

Um

Steve Kang Quality Assurance

Steveling

*Attached are photometric data reports. Total number of pages: 9

^{*}All Results in accordance to IESNA LM-79-2008: Approved Method for the Electrical and Photometric Testing of Solid-State Lighting.



8165 E. Kaiser Blvd. Anaheim, CA 92808 www.lightlaboratory.com

Photometric Test Report

IES INDOOR REPORT

PHOTOMETRIC FILENAME: L121706456.IES

DESCRIPTION INFORMATION (From Photometric File)

IESNA:LM-63-2002

[TEST] L121706456

[TESTLAB] LIGHT LABORATORY, INC. (www.lightlaboratory.com)

[ISSUEDATE] 1/15/2018

[MANUFAC] Number Eight Lighting Company

[LUMCAT] 804/K2-HI-25/DIM1-8-1400 with FS-LG-P-1-WH/NL trim

[LUMINAIRE] LED Recessed Downlight, 25° Beam Spread, 0° Aiming Angle,

[MORE] 2.75" x 2.75" Aperture Trim

[BALLASTCAT] IntuitiveSystems ISD-701-1400-20-D

[OTHER] INDICATING THE CANDELA VALUES ARE ABSOLUTE AND

[MORE] SHOULD NOT BE FACTORED FOR DIFFERENT LAMP RATINGS.

[INPUT] 120VAC, 20.32W

[TEST PROCEDURE] IESNA:LM-79-08

CHARACTERISTICS

Lumens Per Lamp	N.A. (absolute)
Total Lamp Lumens	N.A. (absolute)
Luminaire Lumens	1017
Total Luminaire Efficiency	N.A.
Luminaire Efficacy Rating (LER)	50
Total Luminaire Watts	20.32
Ballast Factor	1.00
CIE Type	Direct
Spacing Criterion (0-180)	0.46
Spacing Criterion (90-270)	0.46
Spacing Criterion (Diagonal)	0.48
Basic Luminous Shape	Rectangular
Luminous Length (0-180)	0.23 ft
Luminous Width (90-270)	0.23 ft
Luminous Height	0.00 ft

LUMINANCE DATA (cd/sq.m)

Angle In Degrees	Average 0-Deg	Average 45-Deg	Average 90-Deg
45	14374	14374	14374
55	7797	7797	7797
65	1443	1443	1443
75	0	0	0
85	0	0	0

PHOTOMETRIC FILENAME: L121706456.IES

CANDELA TABULATION

0.0	<u>0</u> 3482
1.0	3515
2.0	3471
3.0	3400
4.0	3303
5.0	3183
6.0	3041
7.0	2884
8.0	2716
9.0	2541
10.0	2361
12.0	2000
14.0	1653
16.0	1335
18.0	1044
20.0	797
22.5	555
25.0	386
27.5 30.0	275 199
35.0	114
40.0	72
45.0	50
50.0	35
55.0	22
60.0	10
65.0	3
70.0	2
75.0	0
80.0	Ō
85.0	0
90.0	0

PHOTOMETRIC FILENAME: L121706456.IES

ZONAL LUMEN SUMMARY

Zone	Lumens	%Lamp	%Fixt
0-20	684.83	N.A.	67.30
0-30	875.27	N.A.	86.10
0-40	952.39	N.A.	93.70
0-60	1011.95	N.A.	99.50
0-80	1016.9	N.A.	100.00
0-90	1016.9	N.A.	100.00
10-90	740.22	N.A.	72.80
20-40	267.56	N.A.	26.30
20-50	307.32	N.A.	30.20
40-70	63.98	N.A.	6.30
60-80	4.95	N.A.	0.50
70-80	0.52	N.A.	0.10
80-90	0.00	N.A.	0.00
90-110	0.00	N.A.	0.00
90-120	0.00	N.A.	0.00
90-130	0.00	N.A.	0.00
90-150	0.00	N.A.	0.00
90-180	0.00	N.A.	0.00
110-180	0.00	N.A.	0.00
0-180	1016.9	N.A.	100.00

Total Luminaire Efficiency = N.A.%

ZONAL LUMEN SUMMARY

Zone	Lumens
0-10	276.68
10-20	408.16
20-30	190.43
30-40	77.12
40-50	39.76
50-60	19.79
60-70	4.43
70-80	0.52
80-90	0.00
90-100	0.00
100-110	0.00
110-120	0.00
120-130	0.00
130-140	0.00
140-150	0.00
150-160	0.00
160-170	0.00
170-180	0.00

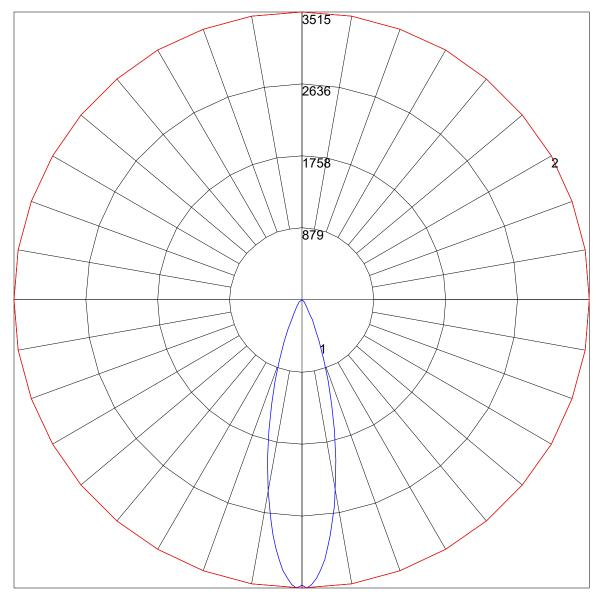
PHOTOMETRIC FILENAME: L121706456.IES

COEFFICIENTS OF UTILIZATION - ZONAL CAVITY METHOD

Effective Floor Cavity Reflectance 0.20

RC	80	70	50	30	10	0
RW	70 50 30 10	70 50 30 10	50 30 10	50 30 10	50 30 10	0
0	119 119 119 119	116 116 116 116	111 111 111	106 106 106	102 102 102	100
1	114 112 110 108	112 110 108 106	106 104 103	102 101 100	99 98 97	95
2	110 106 102 100	108 104 101 98	10199 96	98 96 94	95 94 92	91
3	10610096 93	10499 95 92	96 93 91	94 92 89	92 90 88	87
4	10295 91 87	10094 90 87	92 89 86	90 87 85	89 86 84	83
5	98 91 86 83	96 90 86 83	89 85 82	87 84 81	86 83 80	79
6	94 87 82 79	93 86 82 79	85 81 78	84 80 78	83 80 77	76
7	91 84 79 75	90 83 79 75	82 78 75	81 77 75	80 77 74	73
8	88 80 76 72	87 80 75 72	79 75 72	78 74 72	77 74 71	70
9	85 78 73 70	84 77 73 70	76 72 69	75 72 69	75 71 69	68
10	83 75 70 67	82 74 70 67	74 70 67	73 69 67	72 69 67	66

POLAR GRAPH



Maximum Candela = 3515 Located At Horizontal Angle = 0, Vertical Angle = 1 # 1 - Vertical Plane Through Horizontal Angles (0 - 180) (Through Max. Cd.) # 2 - Horizontal Cone Through Vertical Angle (1) (Through Max. Cd.)

Results derived from content of manufacturers photometric file.

PHOTOMETRIC FILENAME : L121706456.IES

ILLUMINANCE CONE DIAGRAM: BEAM (50%) MOUNT HEIGHT(Ft): 12

Illuminance at a Distance Center Beam fc Beam Width					
2.0 R	871 fc		1.0 ft	1.0 ft	
4.0ft	218 fc	4	1.9 ft	1.9 ft	
6.0 0	96.7 fc	A	2.9 ft	2.9 ft	
8.0A	54.4 fc		3.8 ft	3.8 ft	
10.0 R	34.8 fc		4.8 ft	4.8 ft	
12.0R	24.2 fc		5.7 ft	5.7 ft	
■ Vert. Spread: 26.8° ■ Horiz. Spread: 26.9°					