



Report No: L121706468 Issue Date: 1/16/2018

Report Prepared For: Number Eight Lighting Company

526 Portal Street, Cotati, CA 94931

Model Number: 804/J2-WD-40/DIM1-8-1000-WD with FS-P-1-WH trim

Test: Photometric/Electrical Test

Standards Used: Appropriate part or all test guidelines were used for test performed: *IESNA LM79: 2008* Approved Methods for Electrical and Photometric Measurements of Solid-State Lighting Products *ANSI NEMA ANSLG C78.377: 2008* Specification of the Chromaticity of Solid State Lighting Products *ANSI C82.77:2002:* Harmonic Emission Limits-Related Quality Requirements for Lighting Equipment

Description of Sample: Client submitted the sample. Received in working and undamaged condition. No

modifications were necessary.

Testing Condition: Fixture is tested with no special conditions.

Sample Arrival Date: 1/2/18

Date of Tests: 1/10/18 - 1/16/18


Seasoning of Sample: No seasoning was performed in accordance with IESNA LM-79.

Equipment List

| Equipment Used | Model No | Stock No | Calibration Due Date |
|-----------------------------------|------------|------------|----------------------|
| Chroma Programmable AC Source | 61604 | PS-AC02 | |
| Yokogawa Digital Power Meter | WT210 | MT-EL06-S4 | 1/9/19 |
| BK PRECISION | 1747 | PS-DC04 | 1/10/19 |
| Fluke Digital Thermometer | 52K/J | MT-TP05 | 1/10/19 |
| LLI Type C Goniophotometer System | RMG-C-MKII | CD-LL04-GC | |
| LLI 2M Sphere | 2MR97 | CD-SN03-S2 | |
| LLI Spectroradiometer | SPR-3000 | MT-SC01-S2 | Before Use |

^{*}All Results in accordance to IESNA LM-79-2008: Approved Method for the Electrical and Photometric Testing of Solid-State Lighting.

| Test Summary | |
|-------------------------------|-------------------------------------------------|
| Manufacturer: | Number Eight Lighting Company |
| Model Number: | 804/J2-WD-40/DIM1-8-1000-WD with FS-P-1-WH trim |
| Driver Model Number: | IntuitiveSystems ISD-701-350-15-D |
| Total Lumens: | 717.87 |
| Input Voltage (VAC/60Hz): | 120.00 |
| Input Current (Amp): | 0.12 |
| Input Power (W): | 14.32 |
| Input Power Factor: | 0.98 |
| Current ATHD @ 120V(%): | 6% |
| Current ATHD @ 277V(%): | N/A |
| Efficacy: | 50 |
| Ambient Temperature (°C): | 25.0 |
| Stabilization Time (Hours): | 0:40 |
| Total Operating Time (Hours): | 1:20 |
| | |






FIG. 1 LUMINAIRE

^{*}All Results in accordance to IESNA LM-79-2008: Approved Method for the Electrical and Photometric Testing of Solid-State Lighting.





Test Methods

Photometric Measurements - Goniophotometer

A Custom Light Laboratory Type C Rotating Mirror Goniophotometer was used to measure candelas(intensity) at each angle of distribution as defined by IESNA for the appropriate fixture type.

Ambient temperature is set to 25°C and is measured from the center of the fixture, within 1ft from the outside of the fixture. Temperature is maintained at 25°C throughout the testing process and the sample is stabilized for at least 30mins and longer as necessary for the sample to achieve stabilization.

Electrical measurements are measured using the listed equipment.

Spectral Measurements - Integrating Sphere

A Sensing Spectroradiometer SPR-3000, in conjunction with Light Laboratory 2 meter integrating sphere was used to measure chromaticity coordinates, correlated color temperature(CCT) and the color rendering index(CRI) for each sample.

Ambient temperature is set to 25°C and is measured from the center of the fixture, within 1ft from the outside of the fixture. Temperature is maintained at 25°C throughout the testing process and the sample is stabilized for at least 30mins and longer as necessary for the sample to achieve stabilization.

Electrical measurements are measured using the listed equipment.

| Disclaimers: This report must not be used by the customer to claim product certification, approval or endorsement by NVLAP, NIST or any agency of Federal Government. | | | | |
|-----------------------------------------------------------------------------------------------------------------------------------------------------------------------|--------------------------|--|--|--|
| Report Prepared by : Joseph Shin | | | | |
| Test Report Released by: | Test Report Reviewed by: | | | |

Jeff Ahn Engineering Manager

Um

Steve Kang Quality Assurance

Steveling

*Attached are photometric data reports. Total number of pages: 9

^{*}All Results in accordance to IESNA LM-79-2008: Approved Method for the Electrical and Photometric Testing of Solid-State Lighting.



8165 E. Kaiser Blvd. Anaheim, CA 92808 www.lightlaboratory.com

Photometric Test Report

IES INDOOR REPORT

PHOTOMETRIC FILENAME: L121706468.IES

DESCRIPTION INFORMATION (From Photometric File)

IESNA:LM-63-2002

[TEST] L121706468

[TESTLAB] LIGHT LABORATORY, INC. (www.lightlaboratory.com)

[ISSUEDATE] 1/16/2018

[MANUFAC] Number Eight Lighting Company

[LUMCAT] 804/J2-WD-40/DIM1-8-1000-WD with FS-P-1-WH trim

[LUMINAIRE] LED Recessed Downlight, 40° Beam Spread, 0° Aiming Angle,

[MORE] 1.75" x 1.75" Aperture Trim

[BALLASTCAT] IntuitiveSystems ISD-701-350-15-D

[OTHER] INDICATING THE CANDELA VALUES ARE ABSOLUTE AND

[MORE] SHOULD NOT BE FACTORED FOR DIFFERENT LAMP RATINGS.

[INPUT] 120VAC, 14.32W

[TEST PROCEDURE] IESNA:LM-79-08

CHARACTERISTICS

| Lumens Per Lamp | N.A. (absolute) |
|---------------------------------|-----------------|
| Total Lamp Lumens | N.A. (absolute) |
| Luminaire Lumens | 718 |
| Total Luminaire Efficiency | N.A. |
| Luminaire Efficacy Rating (LER) | 50 |
| Total Luminaire Watts | 14.32 |
| Ballast Factor | 1.00 |
| CIE Type | Direct |
| Spacing Criterion (0-180) | 0.60 |
| Spacing Criterion (90-270) | 0.60 |
| Spacing Criterion (Diagonal) | 0.60 |
| Basic Luminous Shape | Rectangular |
| Luminous Length (0-180) | 0.15 ft |
| Luminous Width (90-270) | 0.15 ft |
| Luminous Height | 0.00 ft |

LUMINANCE DATA (cd/sq.m)

| Angle In Degrees | Average 0-Deg | Average 45-Deg | Average 90-Deg |
|---------------------|------------------|-------------------|-------------------|
| 45 | 14870 | 14870 | 14870 |
| 55 | 833 | 833 | 833 |
| 65 | 0 | 0 | 0 |
| 75 | 0 | 0 | 0 |
| 85 | 0 | 0 | 0 |

PHOTOMETRIC FILENAME: L121706468.IES

CANDELA TABULATION

| | <u>0</u> |
|------------|--------------|
| 0.0 | 1695 |
| 1.0 | 1717 |
| 2.0 | 1706 |
| 3.0 | 1688 |
| 4.0 | 1663 |
| 5.0 | 1632 |
| 6.0 | 1596 1553 |
| 7.0 8.0 | 1506 |
| 9.0 | 1454 |
| 10.0 | 1398 |
| 12.0 | 1273 |
| 14.0 | 1134 |
| 16.0 | 986 |
| 18.0 | 838 |
| 20.0 | 699 |
| 22.5 | 537 |
| 25.0 | 400 |
| 27.5 | 293 |
| 30.0 | 210 |
| 35.0 | 102 |
| 40.0 | 49 |
| 45.0 | 22 |
| 50.0 | 8 |
| 55.0 | 1 |
| 60.0 | 0 |
| 65.0 | 0 |
| 70.0 | 0 |
| 75.0 | 0 |
| 80.0 | 0 |
| 85.0 | 0 |
| 90.0 | 0 |

PHOTOMETRIC FILENAME: L121706468.IES

ZONAL LUMEN SUMMARY

| Zone | Lumens | %Lamp | %Fixt |
|---------|--------|-------|--------|
| 0-20 | 437.04 | N.A. | 60.90 |
| 0-30 | 625.34 | N.A. | 87.10 |
| 0-40 | 696.47 | N.A. | 97.00 |
| 0-60 | 717.87 | N.A. | 100.00 |
| 0-80 | 717.87 | N.A. | 100.00 |
| 0-90 | 717.87 | N.A. | 100.00 |
| 10-90 | 569.61 | N.A. | 79.30 |
| 20-40 | 259.44 | N.A. | 36.10 |
| 20-50 | 278.65 | N.A. | 38.80 |
| 40-70 | 21.40 | N.A. | 3.00 |
| 60-80 | 0.00 | N.A. | 0.00 |
| 70-80 | 0.00 | N.A. | 0.00 |
| 80-90 | 0.00 | N.A. | 0.00 |
| 90-110 | 0.00 | N.A. | 0.00 |
| 90-120 | 0.00 | N.A. | 0.00 |
| 90-130 | 0.00 | N.A. | 0.00 |
| 90-150 | 0.00 | N.A. | 0.00 |
| 90-180 | 0.00 | N.A. | 0.00 |
| 110-180 | 0.00 | N.A. | 0.00 |
| 0-180 | 717.87 | N.A. | 100.00 |

Total Luminaire Efficiency = N.A.%

ZONAL LUMEN SUMMARY

| Zone | Lumens |
|---------|--------|
| 0-10 | 148.26 |
| 10-20 | 288.78 |
| 20-30 | 188.30 |
| 30-40 | 71.14 |
| 40-50 | 19.21 |
| 50-60 | 2.19 |
| 60-70 | 0.00 |
| 70-80 | 0.00 |
| 80-90 | 0.00 |
| 90-100 | 0.00 |
| 100-110 | 0.00 |
| 110-120 | 0.00 |
| 120-130 | 0.00 |
| 130-140 | 0.00 |
| 140-150 | 0.00 |
| 150-160 | 0.00 |
| 160-170 | 0.00 |
| 170-180 | 0.00 |

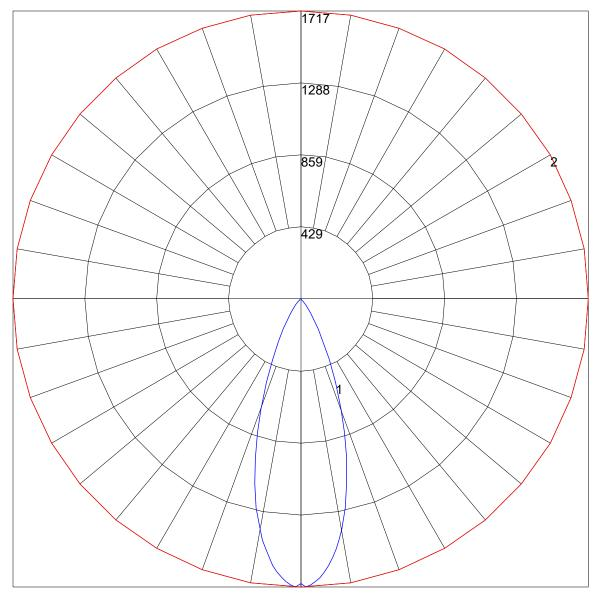
PHOTOMETRIC FILENAME: L121706468.IES

COEFFICIENTS OF UTILIZATION - ZONAL CAVITY METHOD

Effective Floor Cavity Reflectance 0.20

| RC | 80 | 70 | 50 | 30 | 10 | 0 |
|----|-----------------|-----------------|-------------|-------------|-------------|-----|
| RW | 70 50 30 10 | 70 50 30 10 | 50 30 10 | 50 30 10 | 50 30 10 | 0 |
| _ | | 440440440440 | | 400400400 | 400 400 400 | 400 |
| 0 | 119 119 119 119 | 116 116 116 116 | 111 111 111 | 106 106 106 | 102 102 102 | 100 |
| 1 | 114 112 110 108 | 112 110 108 106 | 106 104 103 | 102 101 100 | 99 98 97 | 95 |
| 2 | 110 106 102 99 | 108 104 101 98 | 10198 96 | 98 96 94 | 95 94 92 | 91 |
| 3 | 10510096 92 | 10499 95 92 | 96 93 90 | 94 91 89 | 92 89 88 | 86 |
| 4 | 10195 90 87 | 10094 90 86 | 92 88 85 | 90 87 84 | 88 85 83 | 82 |
| 5 | 97 90 85 82 | 96 89 85 81 | 88 84 81 | 86 83 80 | 85 82 79 | 78 |
| 6 | 94 86 81 78 | 92 85 81 77 | 84 80 77 | 83 79 76 | 81 78 76 | 75 |
| 7 | 90 82 77 74 | 89 82 77 74 | 80 76 73 | 79 76 73 | 78 75 72 | 71 |
| 8 | 87 79 74 70 | 86 78 74 70 | 77 73 70 | 76 72 70 | 75 72 69 | 68 |
| 9 | 84 76 71 67 | 83 75 70 67 | 74 70 67 | 73 70 67 | 73 69 67 | 65 |
| 10 | 81 73 68 64 | 80 72 68 64 | 71 67 64 | 71 67 64 | 70 66 64 | 63 |

POLAR GRAPH



Maximum Candela = 1717 Located At Horizontal Angle = 0, Vertical Angle = 1 # 1 - Vertical Plane Through Horizontal Angles (0 - 180) (Through Max. Cd.) # 2 - Horizontal Cone Through Vertical Angle (1) (Through Max. Cd.)

PHOTOMETRIC FILENAME: L121706468.IES

ILLUMINANCE CONE DIAGRAM: BEAM (50%)

MOUNT HEIGHT(Ft): 12

