



Report No: L121706508 Issue Date: 1/17/2018

Report Prepared For: Number Eight Lighting Company

526 Portal Street, Cotati, CA 94931

Model Number: 804/K2-WD-25/DIM1-8-1000-WD with FS-LG-P-1-WH/NL trim

Test: Photometric/Electrical Test

Standards Used: Appropriate part or all test guidelines were used for test performed: *IESNA LM79: 2008* Approved Methods for Electrical and Photometric Measurements of Solid-State Lighting Products *ANSI NEMA ANSLG C78.377: 2008* Specification of the Chromaticity of Solid State Lighting Products *ANSI C82.77:2002:* Harmonic Emission Limits-Related Quality Requirements for Lighting Equipment

Description of Sample: Client submitted the sample. Received in working and undamaged condition. No

modifications were necessary.

Testing Condition: Fixture is tested with no special conditions.

Sample Arrival Date: 1/2/18

Date of Tests: 1/11/18 - 1/17/18


Seasoning of Sample: No seasoning was performed in accordance with IESNA LM-79.

Equipment List

Equipment Used	Model No	Stock No	Calibration Due Date
Chroma Programmable AC Source	61604	PS-AC02	
Yokogawa Digital Power Meter	WT210	MT-EL06-S4	1/9/19
BK PRECISION	1747	PS-DC04	1/10/19
Fluke Digital Thermometer	52K/J	MT-TP05	1/10/19
LLI Type C Goniophotometer System	RMG-C-MKII	CD-LL04-GC	
LLI 2M Sphere	2MR97	CD-SN03-S2	
LLI Spectroradiometer	SPR-3000	MT-SC01-S2	Before Use

^{*}All Results in accordance to IESNA LM-79-2008: Approved Method for the Electrical and Photometric Testing of Solid-State Lighting.

Test Summary			
Manufacturer:	Number Eight Lighting Company		
Model Number:	804/K2-WD-25/DIM1-8-1000-WD with FS-LG-P-1-WH/NL trim		
Driver Model Number:	IntuitiveSystems ISD-701-350-15-D		
Total Lumens:	804.32		
Input Voltage (VAC/60Hz):	120.00		
Input Current (Amp):	0.12		
Input Power (W):	14.56		
Input Power Factor:	0.98		
Current ATHD @ 120V(%):	5%		
Current ATHD @ 277V(%):	N/A		
Efficacy:	55		
Ambient Temperature (°C):	25.0		
Stabilization Time (Hours):	0:40		
Total Operating Time (Hours):	2:25		






FIG. 1 LUMINAIRE

^{*}All Results in accordance to IESNA LM-79-2008: Approved Method for the Electrical and Photometric Testing of Solid-State Lighting.





Test Methods

Photometric Measurements - Goniophotometer

A Custom Light Laboratory Type C Rotating Mirror Goniophotometer was used to measure candelas(intensity) at each angle of distribution as defined by IESNA for the appropriate fixture type.

Ambient temperature is set to 25°C and is measured from the center of the fixture, within 1ft from the outside of the fixture. Temperature is maintained at 25°C throughout the testing process and the sample is stabilized for at least 30mins and longer as necessary for the sample to achieve stabilization.

Electrical measurements are measured using the listed equipment.

Spectral Measurements - Integrating Sphere

A Sensing Spectroradiometer SPR-3000, in conjunction with Light Laboratory 2 meter integrating sphere was used to measure chromaticity coordinates, correlated color temperature(CCT) and the color rendering index(CRI) for each sample.

Ambient temperature is set to 25°C and is measured from the center of the fixture, within 1ft from the outside of the fixture. Temperature is maintained at 25°C throughout the testing process and the sample is stabilized for at least 30mins and longer as necessary for the sample to achieve stabilization.

Electrical measurements are measured using the listed equipment.

Disclaimers: This report must not be used by the customer to claim product certification, approval or endorsement by NVLAP, NIST or any agency of Federal Government.		
Report Prepared by : Joseph Shin		
Test Report Released by:	Test Report Reviewed by:	

Jeff Ahn Engineering Manager

Um

Steve Kang Quality Assurance

Steveling

*Attached are photometric data reports. Total number of pages: 9

^{*}All Results in accordance to IESNA LM-79-2008: Approved Method for the Electrical and Photometric Testing of Solid-State Lighting.



8165 E. Kaiser Blvd. Anaheim, CA 92808 www.lightlaboratory.com

Photometric Test Report

IES INDOOR REPORT

PHOTOMETRIC FILENAME: L121706508.IES

DESCRIPTION INFORMATION (From Photometric File)

IESNA:LM-63-2002

[TEST] L121706508

[TESTLAB] LIGHT LABORATORY, INC. (www.lightlaboratory.com)

[ISSUEDATE] 1/17/2018

[MANUFAC] Number Eight Lighting Company

[LUMCAT] 804/K2-WD-25/DIM1-8-1000-WD with FS-LG-P-1-WH/NL trim

[LUMINAIRE] LED Recessed Downlight, 25° Beam Spread, 0° Aiming Angle,

[MORE] 2.75" x 2.75" Aperture Trim

[BALLASTCAT] IntuitiveSystems ISD-701-350-15-D

[OTHER] INDICATING THE CANDELA VALUES ARE ABSOLUTE AND

[MORE] SHOULD NOT BE FACTORED FOR DIFFERENT LAMP RATINGS.

[INPUT] 120VAC, 14.56W

[TEST PROCEDURE] IESNA:LM-79-08

CHARACTERISTICS

Lumens Per Lamp	N.A. (absolute)
Total Lamp Lumens	N.A. (absolute)
Luminaire Lumens	804
Total Luminaire Efficiency	N.A.
Luminaire Efficacy Rating (LER)	55
Total Luminaire Watts	14.56
Ballast Factor	1.00
CIE Type	Direct
Spacing Criterion (0-180)	0.48
Spacing Criterion (90-270)	0.48
Spacing Criterion (Diagonal)	0.50
Basic Luminous Shape	Rectangular
Luminous Length (0-180)	0.23 ft
Luminous Width (90-270)	0.23 ft
Luminous Height	0.00 ft

LUMINANCE DATA (cd/sq.m)

Angle In Degrees	Average 0-Deg	Average 45-Deg	Average 90-Deg	
45	14374	14374	14374	
55	6025	6025	6025	
65	962	962	962	
75	0	0	0	
85	0	0	0	

PHOTOMETRIC FILENAME: L121706508.IES

CANDELA TABULATION

0.0 1.0 2.0 3.0 4.0 5.0 6.0 7.0 8.0 9.0 10.0 12.0 14.0 16.0 12.0 22.5 25.0 27.5 30.0 45.0 45.0 55.0 60.0	2418 2448 2423 2377 2316 2239 2151 2051 1944 1832 1714 1473 1231 1003 800 629 460 337 254 195 121 77 50 31 17
60.0	7
65.0	2
70.0	1
75.0	0
80.0	0
85.0	0
90.0	0

PHOTOMETRIC FILENAME: L121706508.IES

ZONAL LUMEN SUMMARY

Zone	Lumens	%Lamp	%Fixt
0-20	502.15	N.A.	62.40
0-30	665.68	N.A.	82.80
0-40	745.24	N.A.	92.70
0-60	801.11	N.A.	99.60
0-80	804.32	N.A.	100.00
0-90	804.32	N.A.	100.00
10-90	607.78	N.A.	75.60
20-40	243.09	N.A.	30.20
20-50	282.98	N.A.	35.20
40-70	58.81	N.A.	7.30
60-80	3.21	N.A.	0.40
70-80	0.26	N.A.	0.00
80-90	0.00	N.A.	0.00
90-110	0.00	N.A.	0.00
90-120	0.00	N.A.	0.00
90-130	0.00	N.A.	0.00
90-150	0.00	N.A.	0.00
90-180	0.00	N.A.	0.00
110-180	0.00	N.A.	0.00
0-180	804.32	N.A.	100.00

Total Luminaire Efficiency = N.A.%

ZONAL LUMEN SUMMARY

Zone	Lumens
0-10	196.54
10-20	305.61
20-30	163.53
30-40	79.57
40-50	39.88
50-60	15.98
60-70	2.95
70-80	0.26
80-90	0.00
90-100	0.00
100-110	0.00
110-120	0.00
120-130	0.00
130-140	0.00
140-150	0.00
150-160	0.00
160-170	0.00
170-180	0.00

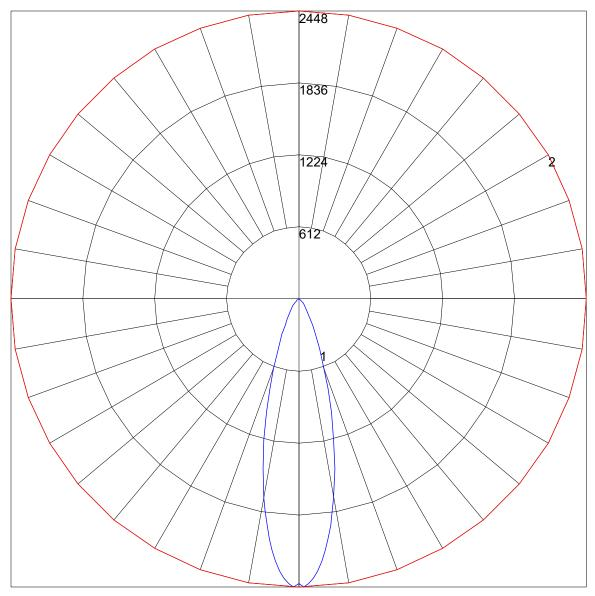
PHOTOMETRIC FILENAME: L121706508.IES

COEFFICIENTS OF UTILIZATION - ZONAL CAVITY METHOD

Effective Floor Cavity Reflectance 0.20

RC	80	70	50	30	10	0
RW	70 50 30 10	70 50 30 10	50 30 10	50 30 10	50 30 10	0
_						
0	119 119 119 119	116 116 116 116	111 111 111	106 106 106	102 102 102	100
1	114 112 110 108	112 110 108 106	106 104 103	102 101 100	99 98 97	95
2	110 105 102 99	107 104 100 98	10198 96	98 95 94	95 93 92	90
3	10510095 92	10398 94 91	96 92 90	93 91 88	91 89 87	86
4	10194 90 86	99 93 89 86	91 88 85	89 86 84	88 85 83	81
5	97 90 85 81	95 89 84 81	87 83 80	86 82 79	84 81 79	78
6	93 86 81 77	92 85 80 77	83 79 76	82 79 76	81 78 75	74
7	90 82 77 73	89 81 77 73	80 76 73	79 75 72	78 75 72	71
8	86 78 73 70	85 78 73 70	77 73 70	76 72 69	75 72 69	68
9	83 75 70 67	82 75 70 67	74 70 67	73 69 67	72 69 66	65
10	81 73 68 64	80 72 68 64	71 67 64	71 67 64	70 66 64	63

POLAR GRAPH



Maximum Candela = 2448 Located At Horizontal Angle = 0, Vertical Angle = 1 # 1 - Vertical Plane Through Horizontal Angles (0 - 180) (Through Max. Cd.) # 2 - Horizontal Cone Through Vertical Angle (1) (Through Max. Cd.)

PHOTOMETRIC FILENAME : L121706508.IES

ILLUMINANCE CONE DIAGRAM: BEAM (50%) MOUNT HEIGHT(Ft): 12

Illuminance at a Distance Center Beam fc Beam Width				
2.0 R	605 fc	1	1.0 ft	1.0 ft
4.0ft	151 fc	4	2.0 ft	2.0 ft
6.0 0	67.2 fc	Α	3.0 ft	3.0 ft
8.0 0	37.8 fc		4.0 ft	4.0 ft
10.0 R	24.2 fc		5.0 ft	5.0 ft
12.0 R	16.8 fc		6.0 ft	6.0 ft
■ Vert. Spread: 28.1° ■ Horiz. Spread: 28.2°				