



Report No: L121706503 Issue Date: 1/17/2018

Report Prepared For: Number Eight Lighting Company

526 Portal Street, Cotati, CA 94931

Model Number: 804/K2-WD-40/DIM1-8-1000-WD with FS-P-1-WH trim

Test: Photometric/Electrical Test

Standards Used: Appropriate part or all test guidelines were used for test performed: *IESNA LM79: 2008* Approved Methods for Electrical and Photometric Measurements of Solid-State Lighting Products *ANSI NEMA ANSLG C78.377: 2008* Specification of the Chromaticity of Solid State Lighting Products *ANSI C82.77:2002:* Harmonic Emission Limits-Related Quality Requirements for Lighting Equipment

Description of Sample: Client submitted the sample. Received in working and undamaged condition. No

modifications were necessary.

Testing Condition: Fixture is tested with no special conditions.

Sample Arrival Date: 1/2/18

Date of Tests: 1/11/18 - 1/17/18


Seasoning of Sample: No seasoning was performed in accordance with IESNA LM-79.

Equipment List

Equipment Used	Model No	Stock No	Calibration Due Date
Chroma Programmable AC Source	61604	PS-AC02	
Yokogawa Digital Power Meter	WT210	MT-EL06-S4	1/9/19
BK PRECISION	1747	PS-DC04	1/10/19
Fluke Digital Thermometer	52K/J	MT-TP05	1/10/19
LLI Type C Goniophotometer System	RMG-C-MKII	CD-LL04-GC	
LLI 2M Sphere	2MR97	CD-SN03-S2	
LLI Spectroradiometer	SPR-3000	MT-SC01-S2	Before Use

^{*}All Results in accordance to IESNA LM-79-2008: Approved Method for the Electrical and Photometric Testing of Solid-State Lighting.

Test Summary	
Manufacturer:	Number Eight Lighting Company
Model Number:	804/K2-WD-40/DIM1-8-1000-WD with FS-P-1-WH trim
Driver Model Number:	IntuitiveSystems ISD-701-350-15-D
Total Lumens:	804.70
Input Voltage (VAC/60Hz):	120.00
Input Current (Amp):	0.12
Input Power (W):	14.58
Input Power Factor:	0.98
Current ATHD @ 120V(%):	5%
Current ATHD @ 277V(%):	N/A
Efficacy:	55
Ambient Temperature (°C):	25.0
Stabilization Time (Hours):	0:40
Total Operating Time (Hours):	1:15






FIG. 1 LUMINAIRE

^{*}All Results in accordance to IESNA LM-79-2008: Approved Method for the Electrical and Photometric Testing of Solid-State Lighting.





Test Methods

Photometric Measurements - Goniophotometer

A Custom Light Laboratory Type C Rotating Mirror Goniophotometer was used to measure candelas(intensity) at each angle of distribution as defined by IESNA for the appropriate fixture type.

Ambient temperature is set to 25°C and is measured from the center of the fixture, within 1ft from the outside of the fixture. Temperature is maintained at 25°C throughout the testing process and the sample is stabilized for at least 30mins and longer as necessary for the sample to achieve stabilization.

Electrical measurements are measured using the listed equipment.

Spectral Measurements - Integrating Sphere

A Sensing Spectroradiometer SPR-3000, in conjunction with Light Laboratory 2 meter integrating sphere was used to measure chromaticity coordinates, correlated color temperature(CCT) and the color rendering index(CRI) for each sample.

Ambient temperature is set to 25°C and is measured from the center of the fixture, within 1ft from the outside of the fixture. Temperature is maintained at 25°C throughout the testing process and the sample is stabilized for at least 30mins and longer as necessary for the sample to achieve stabilization.

Electrical measurements are measured using the listed equipment.

Disclaimers: This report must not be used by the customer to claim product ceragency of Federal Government.	tification, approval or endorsement by NVLAP, NIST or any
Report Prepared by : Joseph Shin	
Test Report Released by:	Test Report Reviewed by:

Jeff Ahn Engineering Manager

Um

Steve Kang Quality Assurance

Steveling

*Attached are photometric data reports. Total number of pages: 9

^{*}All Results in accordance to IESNA LM-79-2008: Approved Method for the Electrical and Photometric Testing of Solid-State Lighting.



Photometric Test Report

IES INDOOR REPORT

PHOTOMETRIC FILENAME: L121706503.IES

DESCRIPTION INFORMATION (From Photometric File)

IESNA:LM-63-2002

[TEST] L121706503

[TESTLAB] LIGHT LABORATORY, INC. (www.lightlaboratory.com)

[ISSUEDATE] 1/17/2018

[MANUFAC] Number Eight Lighting Company

[LUMCAT] 804/K2-WD-40/DIM1-8-1000-WD with FS-P-1-WH trim

[LUMINAIRE] LED Recessed Downlight, 40° Beam Spread, 0° Aiming Angle,

[MORE] 1.75" x 1.75" Aperture Trim

[BALLASTCAT] IntuitiveSystems ISD-701-350-15-D

[OTHER] INDICATING THE CANDELA VALUES ARE ABSOLUTE AND

[MORE] SHOULD NOT BE FACTORED FOR DIFFERENT LAMP RATINGS.

[INPUT] 120VAC, 14.58W

[TEST PROCEDURE] IESNA:LM-79-08

CHARACTERISTICS

Lumens Per Lamp	N.A. (absolute)
Total Lamp Lumens	N.A. (absolute)
Luminaire Lumens	805
Total Luminaire Efficiency	N.A.
Luminaire Efficacy Rating (LER)	55
Total Luminaire Watts	14.58
Ballast Factor	1.00
CIE Type	Direct
Spacing Criterion (0-180)	0.60
Spacing Criterion (90-270)	0.60
Spacing Criterion (Diagonal)	0.62
Basic Luminous Shape	Rectangular
Luminous Length (0-180)	0.15 ft
Luminous Width (90-270)	0.15 ft
Luminous Height	0.00 ft

LUMINANCE DATA (cd/sq.m)

Angle In Degrees	Average 0-Deg	Average 45-Deg	Average 90-Deg	
45	23657	23657	23657	
55	5000	5000	5000	
65	1131	1131	1131	
75	0	0	0	
85	0	0	0	

PHOTOMETRIC FILENAME: L121706503.IES

CANDELA TABULATION

0.0 1.0 2.0 3.0 4.0 5.0 6.0 7.0 8.0 9.0 10.0 14.0 16.0 18.0 20.0 22.5 25.0 27.5 30.0 35.0	<u>0</u> 1740 1761 1750 1730 1704 1672 1634 1590 1541 1487 1429 1306 1170 1028 887 752 597 463 357 270 145 74
_	
40.0	74
45.0	35
50.0	16
55.0 60.0	6 2
65.0	1
70.0	Ö
75.0	0
80.0	0
85.0 90.0	0 0

PHOTOMETRIC FILENAME: L121706503.IES

ZONAL LUMEN SUMMARY

Zone	Lumens	%Lamp	%Fixt
0-20	452.37	N.A.	56.20
0-30	668.95	N.A.	83.10
0-40	766.60	N.A.	95.30
0-60	803.72	N.A.	99.90
0-80	804.70	N.A.	100.00
0-90	804.70	N.A.	100.00
10-90	652.93	N.A.	81.10
20-40	314.23	N.A.	39.00
20-50	344.72	N.A.	42.80
40-70	38.10	N.A.	4.70
60-80	0.98	N.A.	0.10
70-80	0.00	N.A.	0.00
80-90	0.00	N.A.	0.00
90-110	0.00	N.A.	0.00
90-120	0.00	N.A.	0.00
90-130	0.00	N.A.	0.00
90-150	0.00	N.A.	0.00
90-180	0.00	N.A.	0.00
110-180	0.00	N.A.	0.00
0-180	804.70	N.A.	100.00

Total Luminaire Efficiency = N.A.%

ZONAL LUMEN SUMMARY

Lumens
151.78
300.59
216.58
97.65
30.49
6.63
0.98
0.00
0.00
0.00
0.00
0.00
0.00
0.00
0.00
0.00
0.00
0.00

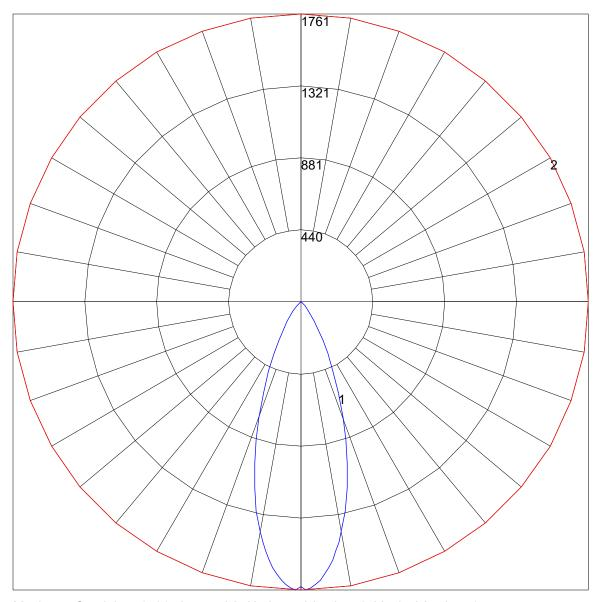
PHOTOMETRIC FILENAME: L121706503.IES

COEFFICIENTS OF UTILIZATION - ZONAL CAVITY METHOD

Effective Floor Cavity Reflectance 0.20

RC	80	70	50	30	10	0
RW	70 50 30 10	70 50 30 10	50 30 10	50 30 10	50 30 10	0
0	119 119 119 119	116 116 116 116	111 111 111	106 106 106	102 102 102	100
1	114 112 109 107	112 110 108 106	105 104 102	102 101 99	98 97 97	95
•						90
2	109 105 101 98	107 103 100 97	100 97 95	97 95 93	94 93 91	90
3	10599 95 91	10398 94 90	95 92 89	93 90 88	91 88 86	85
4	10094 89 85	99 93 88 85	90 87 84	89 85 83	87 84 82	80
5	96 89 84 80	95 88 83 80	86 82 79	85 81 78	83 80 78	76
6	92 84 79 75	91 84 79 75	82 78 75	81 77 74	80 76 74	72
7	88 80 75 72	87 80 75 71	79 74 71	77 74 71	76 73 70	69
8	85 77 72 68	84 76 71 68	75 71 68	74 70 67	73 70 67	66
9	82 73 68 65	81 73 68 65	72 68 64	71 67 64	70 67 64	63
10	79 70 65 62	78 70 65 62	69 65 62	68 64 61	68 64 61	60

POLAR GRAPH



Maximum Candela = 1761 Located At Horizontal Angle = 0, Vertical Angle = 1 # 1 - Vertical Plane Through Horizontal Angles (0 - 180) (Through Max. Cd.) # 2 - Horizontal Cone Through Vertical Angle (1) (Through Max. Cd.)

PHOTOMETRIC FILENAME : L121706503.IES

ILLUMINANCE CONE DIAGRAM: BEAM (50%) MOUNT HEIGHT(Ft): 12

Illuminance at a Distance Center Beam fc Beam Width				
2.0 R	435 fc	l.	1.3 ft	1.3 ft
4.0R	109 fc		2.6 ft	2.6 ft
6.0 R	48.3 fc 27.2 fc		3.9 ft 5.2 ft	3.9 ft 5.2 ft
8.0A 10.0A	17.4 fc		6.5 ft	6.5 ft
12.0R	12.1 fc		7.8 ft	7.8 ft
■ Vert. Spread: 36.2° ■ Horiz. Spread: 36.2°				