



Report No: L121706413 Issue Date: 1/5/2018

Report Prepared For: Number Eight Lighting Company

526 Portal Street, Cotati, CA 94931

Model Number: 803/J2-HI-15/DIM1-8-700 with FS-LG-P-1-WH/NL trim

Test: Photometric/Electrical Test

**Standards Used:** Appropriate part or all test guidelines were used for test performed: *IESNA LM79: 2008* Approved Methods for Electrical and Photometric Measurements of Solid-State Lighting Products *ANSI NEMA ANSLG C78.377: 2008* Specification of the Chromaticity of Solid State Lighting Products *ANSI C82.77:2002:* Harmonic Emission Limits-Related Quality Requirements for Lighting Equipment

Description of Sample: Client submitted the sample. Received in working and undamaged condition. No

modifications were necessary.

**Testing Condition:** Fixture is tested with no special conditions.

Sample Arrival Date: 1/2/18

**Date of Tests:** 1/4/18 - 1/5/18


**Seasoning of Sample:** No seasoning was performed in accordance with IESNA LM-79.

#### **Equipment List**

Equipment Used	Model No	Stock No	Calibration Due Date
Chroma Programmable AC Source	61604	PS-AC02	
Yokogawa Digital Power Meter	WT210	MT-EL06-S4	1/9/19
BK PRECISION	1747	PS-DC04	1/10/19
Fluke Digital Thermometer	52K/J	MT-TP05	1/10/19
LLI Type C Goniophotometer System	RMG-C-MKII	CD-LL04-GC	
LLI 2M Sphere	2MR97	CD-SN03-S2	
LLI Spectroradiometer	SPR-3000	MT-SC01-S2	Before Use

<sup>\*</sup>All Results in accordance to IESNA LM-79-2008: Approved Method for the Electrical and Photometric Testing of Solid-State Lighting.

Test Summary			
Manufacturer:	Number Eight Lighting Company		
Model Number:	803/J2-HI-15/DIM1-8-700 with FS-LG-P-1-WH/NL trim		
<b>Driver Model Number:</b>	IntuitiveSystems ISD-701-1000-15-D		
Total Lumens:	662.06		
Input Voltage (VAC/60Hz):	120.00		
Input Current (Amp):	0.082		
Input Power (W):	9.51		
Input Power Factor:	0.98		
Current ATHD @ 120V(%):	8%		
Current ATHD @ 277V(%):	N/A		
Efficacy:	70		
Ambient Temperature (°C):	25.0		
Stabilization Time (Hours):	0:45		
Total Operating Time (Hours):	1:30		






FIG. 1 LUMINAIRE

<sup>\*</sup>All Results in accordance to IESNA LM-79-2008: Approved Method for the Electrical and Photometric Testing of Solid-State Lighting.





#### **Test Methods**

#### **Photometric Measurements - Goniophotometer**

A Custom Light Laboratory Type C Rotating Mirror Goniophotometer was used to measure candelas(intensity) at each angle of distribution as defined by IESNA for the appropriate fixture type.

Ambient temperature is set to 25°C and is measured from the center of the fixture, within 1ft from the outside of the fixture. Temperature is maintained at 25°C throughout the testing process and the sample is stabilized for at least 30mins and longer as necessary for the sample to achieve stabilization.

Electrical measurements are measured using the listed equipment.

#### **Spectral Measurements - Integrating Sphere**

A Sensing Spectroradiometer SPR-3000, in conjunction with Light Laboratory 2 meter integrating sphere was used to measure chromaticity coordinates, correlated color temperature(CCT) and the color rendering index(CRI) for each sample.

Ambient temperature is set to 25°C and is measured from the center of the fixture, within 1ft from the outside of the fixture. Temperature is maintained at 25°C throughout the testing process and the sample is stabilized for at least 30mins and longer as necessary for the sample to achieve stabilization.

Electrical measurements are measured using the listed equipment.

Disclaimers: This report must not be used by the customer to claim product ceragency of Federal Government.	tification, approval or endorsement by NVLAP, NIST or any
Report Prepared by : Joseph Shin	
Test Report Released by:	Test Report Reviewed by:

Jeff Ahn Engineering Manager

Um

Steve Kang Quality Assurance

Steveling

\*Attached are photometric data reports. Total number of pages: 9

<sup>\*</sup>All Results in accordance to IESNA LM-79-2008: Approved Method for the Electrical and Photometric Testing of Solid-State Lighting.



8165 E. Kaiser Blvd. Anaheim, CA 92808 www.lightlaboratory.com

# **Photometric Test Report**

**IES INDOOR REPORT** 

PHOTOMETRIC FILENAME: L121706413.IES

## **DESCRIPTION INFORMATION (From Photometric File)**

IESNA:LM-63-2002

[TEST] L121706413

[TESTLAB] LIGHT LABORATORY, INC. (www.lightlaboratory.com)

[ISSUEDATE] 1/5/2018

[MANUFAC] Number Eight Lighting Company

[LUMCAT] 803/J2-HI-15/DIM1-8-700 with FS-LG-P-1-WH/NL trim

[LUMINAIRE] LED Recessed Downlight, 15° Beam Spread, 0° Aiming Angle,

[MORE] 2.75" x 2.75" Aperture Trim

[BALLASTCAT] IntuitiveSystems ISD-701-1000-15-D

[OTHER] INDICATING THE CANDELA VALUES ARE ABSOLUTE AND

[MORE] SHOULD NOT BE FACTORED FOR DIFFERENT LAMP RATINGS.

[INPUT] 120VAC, 9.51W

[TEST PROCEDURE] IESNA:LM-79-08

#### **CHARACTERISTICS**

Lumens Per Lamp	N.A. (absolute)
Total Lamp Lumens	N.A. (absolute)
Luminaire Lumens	662
Total Luminaire Efficiency	N.A.
Luminaire Efficacy Rating (LER)	70
Total Luminaire Watts	9.51
Ballast Factor	1.00
CIE Type	Direct
Spacing Criterion (0-180)	0.34
Spacing Criterion (90-270)	0.34
Spacing Criterion (Diagonal)	0.36
Basic Luminous Shape	Rectangular
Luminous Length (0-180)	0.23 ft
Luminous Width (90-270)	0.23 ft
Luminous Height	0.00 ft

# LUMINANCE DATA (cd/sq.m)

Angle In Degrees	Average 0-Deg	Average 45-Deg	Average 90-Deg
45	2300	2300	2300
55	354	354	354
65	0	0	0
75	0	0	0
85	0	0	0

PHOTOMETRIC FILENAME: L121706413.IES

# **CANDELA TABULATION**

0.0 1.0 2.0 3.0 4.0 5.0 6.0 7.0 8.0 9.0 10.0 14.0 16.0 18.0 20.0 22.5 25.0 27.5 30.0 45.0 45.0	<u>0</u> 3949 3962 3848 3670 3439 3174 2893 2606 2325 2056 1808 1383 1048 790 435 297 204 143 103 52 22 8
	22
	3 1
55.0 60.0	0
65.0	0
70.0	Ö
75.0	0
80.0	0
85.0	0
90.0	0

PHOTOMETRIC FILENAME: L121706413.IES

# **ZONAL LUMEN SUMMARY**

Zone	Lumens	%Lamp	%Fixt
0-20	516.73	N.A.	78.00
0-30	618.01	N.A.	93.30
0-40	653.18	N.A.	98.70
0-60	662.06	N.A.	100.00
0-80	662.06	N.A.	100.00
0-90	662.06	N.A.	100.00
10-90	405.06	N.A.	61.20
20-40	136.45	N.A.	20.60
20-50	144.22	N.A.	21.80
40-70	8.88	N.A.	1.30
60-80	0.00	N.A.	0.00
70-80	0.00	N.A.	0.00
80-90	0.00	N.A.	0.00
90-110	0.00	N.A.	0.00
90-120	0.00	N.A.	0.00
90-130	0.00	N.A.	0.00
90-150	0.00	N.A.	0.00
90-180	0.00	N.A.	0.00
110-180	0.00	N.A.	0.00
0-180	662.06	N.A.	100.00

Total Luminaire Efficiency = N.A.%

# **ZONAL LUMEN SUMMARY**

Zone	Lumens
0-10	257.00
10-20	259.73
20-30	101.28
30-40	35.17
40-50	7.78
50-60	1.10
60-70	0.00
70-80	0.00
80-90	0.00
90-100	0.00
100-110	0.00
110-120	0.00
120-130	0.00
130-140	0.00
140-150	0.00
150-160	0.00
160-170	0.00
170-180	0.00

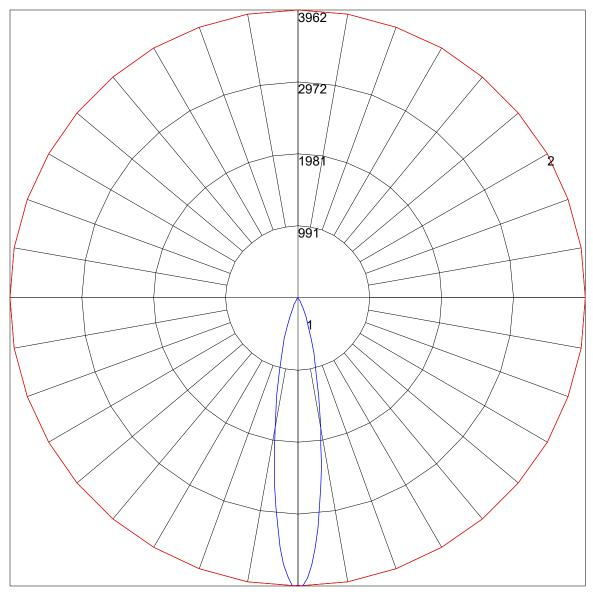
PHOTOMETRIC FILENAME: L121706413.IES

# **COEFFICIENTS OF UTILIZATION - ZONAL CAVITY METHOD**

Effective Floor Cavity Reflectance 0.20

RC	80	70	50	30	10	0
RW	70 50 30 10	70 50 30 10	50 30 10	50 30 10	50 30 10	0
0	119 119 119 119	116 116 116 116	111 111 111	106 106 106	102 102 102	100
1	115 113 111 109	113 111 109 108	107 106 104	103 102 101	100 99 98	97
2	111 108 105 102	109 106 103 101	103 101 99	10098 97	97 96 95	93
3	108 103 100 97	10610299 96	99 97 95	97 95 93	95 93 92	90
4	10599 95 92	10398 95 92	96 93 91	94 92 90	93 91 89	88
5	10196 92 89	10095 91 88	93 90 87	92 89 87	90 88 86	85
6	99 92 88 85	97 92 88 85	90 87 84	89 86 84	88 85 83	82
7	96 89 85 82	95 89 85 82	88 84 82	87 84 81	86 83 81	80
8	93 87 83 80	92 86 82 80	85 82 79	84 81 79	84 81 79	78
9	91 84 80 78	90 84 80 77	83 80 77	82 79 77	82 79 77	76
10	89 82 78 75	88 82 78 75	81 78 75	80 77 75	80 77 75	74

### **POLAR GRAPH**



Maximum Candela = 3962 Located At Horizontal Angle = 0, Vertical Angle = 1 # 1 - Vertical Plane Through Horizontal Angles (0 - 180) (Through Max. Cd.) # 2 - Horizontal Cone Through Vertical Angle (1) (Through Max. Cd.)

PHOTOMETRIC FILENAME : L121706413.IES

# ILLUMINANCE CONE DIAGRAM: BEAM (50%) MOUNT HEIGHT(Ft): 12

	<b>Illuminance at a</b> Center Beam fc	<b>Distance</b> Beam Width	1
2.08	987 fc	0.7 ft	0.7 ft
4.0ft	247 fc	1.3 ft	1.3 ft
6.0A	110 fc	2.0 ft	2.0 ft
8.0A	61.7 fc	2.6 ft	2.6 ft
10.0R	39.5 fc	3.3 ft	3.3 ft
12.0ft	27.4 fc	3.9 ft	3.9 ft
	■ Vert. Spread: 18.6° ■ Horiz. Spread: 18.7°		